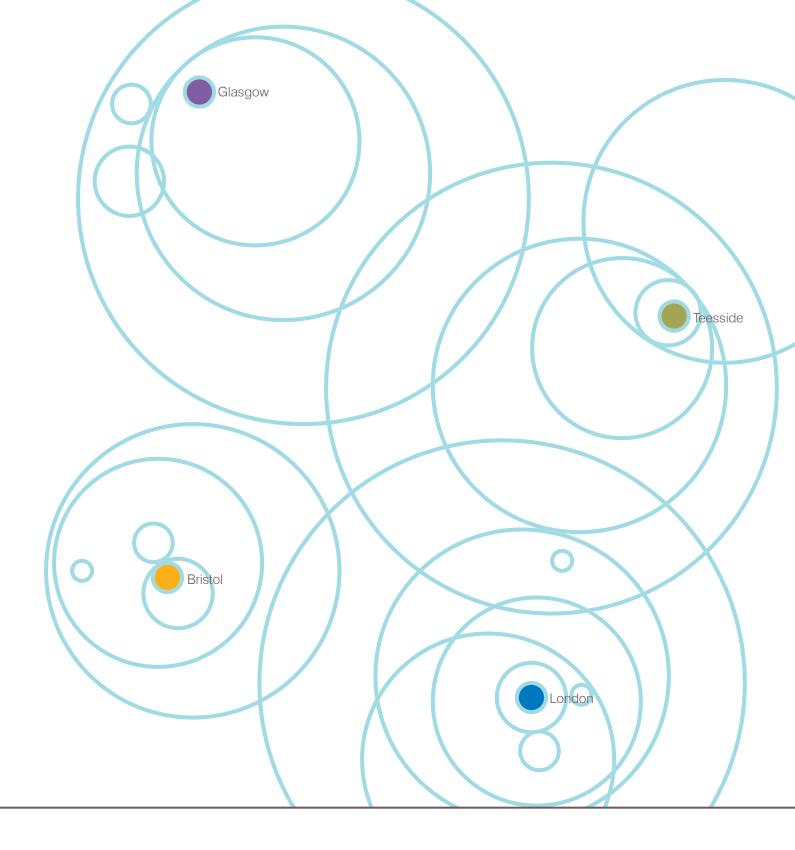


Terrace Hill Group PLC Annual Report and Accounts 2006



- 1 Operational and Financial Highlights
- Corporate Statement Corporate Strategy
- Commercial Portfolio by Location Current Commercial Development Programme
- 4 Chairman's Statement6 Review of Operations
- 14 Financial Review
- 16 Directors and Advisers
- 18 Operations Board
- Terrace Hill Portfolio 19 23 Financial Contents

- 24 Directors' Report
- 26 Statement of Directors' Responsibilities
- 27 Auditors' Report
- 28 Group Profit and Loss Account
- 29 Group Statement of Total Recognised Gains and Losses Note of Historical Cost Profits and Losses
- 30 Group Balance Sheet
- 31 Company Balance Sheet
- 32 Group Statement of Cash Flows Reconciliation of Net Cash Flow to Movement in Net Debt
- 33 Notes to the Financial Statements48 International Financial Reporting Standards

Operational and Financial Highlights

EXCELLENT RESULTS FOR THE YEAR

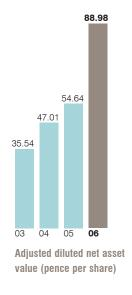
ADJUSTED DILUTED NAV PER SHARE 89.0P (2005: 54.6P) INCREASE 62.8%

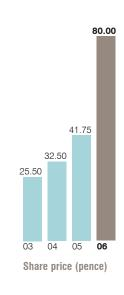
DEVELOPMENT PROGRAMME END VALUE IN EXCESS OF £1.0 BILLION INCLUDING JOINT VENTURES

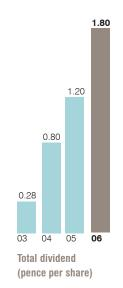
TOTAL SHAREHOLDER RETURN 95% TSR ON AN IRR BASIS OF 58% PER ANNUM SINCE 2002

RESIDENTIAL INVESTMENT PORTFOLIO UNDER MANAGEMENT OF £344.2 MILLION

PROPOSED FINAL DIVIDEND 1.1P PER SHARE TOTAL DIVIDEND 1.8P PER SHARE (2005: 1.2P)







Corporate Statement

Terrace Hill Group PLC (THG) is a regionally based UK property development and investment group. Formed in 1986, THG is listed on AIM with a market capitalisation in excess of £200 million.

The group has offices in **London**, the **North East**, the **South West** and **Scotland**, offering national presence with local knowledge. The business has three main divisions:

- Commercial development and investment
- → Residential investment
- → Housebuilding

THG manages a total commercial development and investment programme with a completed value of £1.072 billion, a residential investment portfolio of £344.2 million and a housebuilding landbank in Scotland with potential for over 1,200 units. The group has grown considerably since inception, consistently providing above average returns to shareholders.

Corporate Strategy

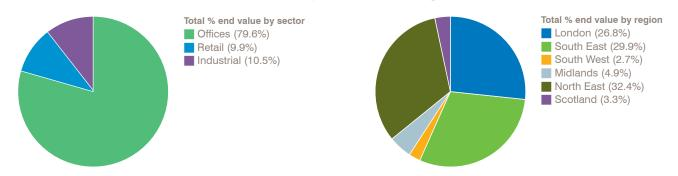
Terrace Hill is a UK property development and investment company. We aim to maximise shareholder returns through consistent growth in underlying assets by using:

- → our development skills to create value
- vigorous asset management
- -> efficient and flexible financing
- → a rigorous approach to managing risk
- → an entrepreneurial, professional and experienced team

Commercial Portfolio by Location



Current Commercial Development Programme



Chairman's Statement



"I am pleased to announce another set of excellent results for the year to 31 October 2006. Our adjusted diluted net asset value (ADNAV) has increased by an exceptional 62.8% to 89.0p per share (2005: 54.6p per share) in the year showing impressive returns on shareholders' capital employed in the business."

In 1986 I formed Terrace Hill as a small property company in central London. Now in our 20th year of successful trading, I am pleased to announce another set of excellent results for the year to 31 October 2006. Our adjusted diluted net asset value (ADNAV) has increased by an exceptional 62.8% to 89.0p per share (2005: 54.6p per share) in the year showing impressive returns on shareholders' capital employed in the business. The triple net asset value (TNAV), which is calculated by deducting from ADNAV the deferred tax on the revaluation of the investment properties and contingent tax liability on the gains from trading properties, has increased by 50.9% to 73.6p per share (2005: 48.8p per share). This significantly exceeded our target of growing the value of the business by 20-25% per annum. Our average growth in TNAV since 2003 has been 27.2% per annum.

Profits before tax are £4.7 million (2005: £4.2 million). It is the nature of our business that accounting profits vary from year to year depending on the timing of disposals and for this reason we focus on the growth of our ADNAV as a more appropriate reflection of the performance of the company.

These excellent results enable the continuation of our progressive dividend policy and the board is recommending a final dividend of 1.1p per share to be paid on 30 March 2007. Taken with the interim dividend of 0.7p per share paid in August 2006 the total dividend in respect of the year to 31 October 2006 will be 1.8p per share, an increase of 50.0% over last year's figure. We intend to maintain a progressive dividend policy.

Our total shareholder return (TSR) for the year was 95.0%, and on an internal rate of return (IRR) basis the TSR since October 2002 has been 57.7% per annum. TSR is the growth in the ordinary share price as quoted on the London Stock Exchange plus dividends received for the period expressed as a percentage of the share price at the beginning of the period.

We remain focused on UK property development and investment with a strong regional presence, through our four offices, exploiting opportunities that arise in local markets. Using our detailed and in depth local knowledge we create value by a combination of our development skills, efficient and flexible financing and vigorous asset management.

198

→ Terrace Hill founded by Robert F M Adair.

1989

→ New head office in Sackville Street, Mayfair.

1993

→ Philip Leech and Rob Lane join Terrace Hill to expand commercial development.

1994

→ Teesside office opens.

1996

- → The London headquarters, 1 Portland Place developed.
- → Hylton Retail Park, Sunderland completed.

1998

- → Honda's European headquarters completed, a landmark building at J5 of the M4.
- → Inaugural Terrace Hill team-building ski trip.













Above all we apply extreme care and attention to detail at every level of our business with skilled management and exceptional teamwork, acting nimbly to allocate and reallocate capital across sectors and types of property.

A selection of operational highlights for the year include the launch of our first external development fund, the purchase of the at.home Nationwide residential portfolio, in partnership, for just over £272.6 million and the formation of a series of financial development joint ventures providing greatly enhanced returns on equity. This is in addition to the ongoing success of our core commercial development programme where significant progress has been made in terms of new lettings, sales of mature assets and the acquisition of new sites. The total completed value of our current commercial development and investment programme is £1.072 billion (2005: £820 million).

The underlying strength of the UK property market appears to remain robust. In the commercial market we foresee some levelling off of investment yields but further growth in rental values in selected sectors and locations, particularly offices. The market's anticipated reduction in total returns from commercial investment property, as a result of lower capital growth, has encouraged

a number of investors to seek out the higher returns achievable from commercial development. These investors do not possess the requisite development skills to carry out projects on their own and look to form joint ventures with partners who have a proven track record in carrying out successful developments.

This has increased the appetite for joint venture development opportunities and has allowed us to command increasingly attractive financial returns from our partnerships.

In the residential market, most commentators are predicting further growth during the year ahead.

Within our fledgling Scottish housebuilding business, we now have a full management team employed in a wholly-owned subsidiary. We continue to acquire sites judiciously and to complement the existing landbank, which now has the capacity for over 1,200 units. It had previously been our intention to demerge this business as a separate AIM listed company early in 2007. However, we now believe more value will accrue to shareholders by delaying the demerger and growing the business further within Terrace Hill. We intend to continue to add to the landbank and build a strong trading track record, both of which will undoubtedly increase the value on the demerger of the business.

It has been our stated aim to increase our fee income. In the year to October 2006 this amounted to £2.3 million (2005: £1.3 million) and has largely been generated from development management fees from our joint ventures and the new development fund. These are paid during the development process, independent of the financial performance of the project. We expect this income to grow significantly through 2007 and beyond as our commercial development programme expands and we increase our joint venture opportunities.

The most important factor in our success is the dedication, professionalism and entrepreneurial flair of our personnel and during the year we introduced a Long Term Incentive Plan (LTIP) to provide further incentive to management. We continue to strengthen our team, and we are pleased to welcome Nicky Wilden as our new Corporate Finance Director, who comes with an enviable track record of corporate and structured finance in the property sector.

We have great confidence in our continuing ability to deliver enhanced returns to our shareholders.

Robert FM Adais

Robert F M Adair Chairman 21 February 2007

1999

- → The South West office opens for business.
 One of the first schemes was a 30,000 sq ft leisure scheme at Wrexham.
- → Peak Village, Derbyshire completed, a factory outlet and leisure scheme.

2001

→ 64 Clarendon Road, Watford pre-let.

2002

- → Terrace Hill Group PLC created from the merger of CapitalTech Plc and gains AIM listing on the London Stock Exchange.
- → The Cube, Newcastle, a headquarters office development sold to owner-occupiers.

2003

- → Acquisition of Grosvenor Land Holdings PLC.
- → Development of 16 Berkeley Street, London W1 completed.

2005

- → The North East office moves into Westminster, Teesdale Business Park.
- → UB One, Uxbridge, a speculative development of 80,000 sq ft let to Hertz.

2006

- → Acquisition of the at.home portfolio.
- → Acquisition of Howick Place, Victoria, for a £180 million redevelopment.
- → On site at Baltic Business Quarter, Gateshead.













Review of Operations



"...regional strength coupled with astute financial structures helps us keep ahead of our competitors and generate above average risk weighted returns for our shareholders."

Business model

Our business model is based on utilising the local knowledge of our regional offices to exploit opportunities arising in local markets across the UK. This regional strength coupled with astute financial structures helps us keep ahead of our competitors and generate above average risk weighted returns for our shareholders.

Commercial development

The geographic diversification provided to us by our regional offices, along with sector selection, is important. We have a total current and pending commercial development programme of £1.053 billion, by end value. Of this £915.7 million (86.9%) is in the office sector which is currently showing the highest rates of rental growth and occupier demand of all the sectors. Our exposure to retail development, totalling £91.5 million (8.7%), is virtually all in the retail warehouse sector where work does not commence until schemes are substantially pre-let. In the industrial and distribution sectors (£46.2 million, 4.4%) we aim to

operate in regions where there is strong supply/demand imbalance sustaining values, for example in the South East for industrial and West Midlands for distribution.

The outlook for commercial development remains strong with good occupier demand in selected sectors. Of the developments on site at our year end, 40.2% by value was pre-let or under offer to occupiers.

We carry out most of our developments in joint ventures where our returns are enhanced through performance related profit shares and also development management fees, which are independent of the financial performance of the developments. An example of this is the Terrace Hill Development Partnership (THDP) which closed in April 2006. We expect our internal rate of return (IRR) to be in the region of 153% per annum from this fund, including development management fees in excess of £1 million.

At the year end we held ten schemes in joint ventures with a total end value of £256 million.

I set out below a selection of some of the achievements during the year in our commercial development programme.

- → Temple Circus, Bristol was successfully completed. This 90,000 sq ft city centre office headquarters had been pre-sold to Stonemartin plc for £25.8 million.
- → Time Central, the 83,000 sq ft office development at Gallowgate in Newcastle city centre, was fully pre-let a year ahead of completion with lettings to regional law firm Robert Muckle LLP and stockbrokers Brewin Dolphin. Since the year end this development has been forward sold to clients of F & C for £32.5 million (4.52% net initial yield). We believe this is a record yield for a Newcastle office investment.

At Baltic Business Quarter, Gateshead, we started the construction of a new turnkey facility for Gateshead College which will comprise 180,000 sq ft of new education facility at a cost of £25.0 million.







HQ Office Park Pinewood, Wokingham

This 20 acre site was unconditionally purchased from Hewlett Packard, with vacant possession, in April 2005. A variety of environmental and planning policy issues were overcome and detailed planning consent was granted in December 2006 for a low density, heavily landscaped business park. At the same time terms were agreed with Johnson & Johnson Medical UK to construct a new 200,000 sq ft HQ office and training facility on the whole business park. Johnson & Johnson Medical UK were persuaded by the merits of the scheme and the structuring of the financial proposal.



London



Time: 10:30

Date: 20/12/06

Name: Robert Lane

Director, Development

After graduating from Reading University, Robert spent five years in Conrad Ritblat's development agency department before joining Terrace Hill in 1993. A chartered surveyor, he is the London director of commercial development, focusing on new development schemes in the capital and the South East. With 14 years' development experience, Robert is responsible for many of the group's highest profile schemes. As well as bringing up a young family, his interests outside of Terrace Hill include serious skiing and regular cycling to keep fit.

Robert is supported by the rest of his London-based team which comprises Ken Grundy (L), Nigel Wakefield (R) and Richard Myers (Far L, page 6).

Review of Operations

- → New retail warehouse developments commenced at Blyth and Galashiels following substantial pre-letting of both schemes with bulky goods and open A1 planning consents respectively. They have both been forward sold and funded by Morley for a total of £27.8 million at net initial yields of 5.15% and 4.75%.
- Cyprium, our two phase 70,000 sq ft office development at Swansea Waterfront was completed and fully let to the Welsh Development Agency who subsequently sub-let the scheme to Admiral Insurance Plc. The investment was sold to a private investor for £16.7 million reflecting a yield of 4.89%.
- Construction has progressed well at 129 Wilton Road in Victoria, where occupational demand in the office sector has seen rents move ahead rapidly. This rental growth, combined with significant yield compression since we purchased the site, points towards returns far exceeding our original expectations from the development. Since the year end all 32 affordable and private residential units have been forward sold.
- At Vanwall Business Park, Maidenhead we completed the purchase of an office development site from Abbott Laboratories, having previously submitted a planning application almost doubling the amount of built space on the site. The site has been transferred into a joint venture which allows us to receive the benefit

- of a substantial profit from the increased value of the site following the receipt of planning. We have a 20% equity interest in the joint venture in a development agreement which allows us to earn at least 50% of the development profits as well as development management fees. Planning has been obtained since the year end.
- At Pinewood, Wokingham a planning application was submitted for a 200,000 sq ft office headquarters for Johnson & Johnson Medical UK which we will develop on a turnkey basis. Since the year end planning consent has been obtained which, under the development arrangements, will allow us to crystallise a profit from the enhanced site value as well as earn development management fees.
- → At Kean House in Covent Garden, we commenced refurbishment of a 24,600 sq ft office building with ground floor retail. The scheme will have a completed value of approximately £20.8 million and is due for completion in Summer 2007. Tenant demand for mid town offices is strengthening as a result of shortages of available space in the core West End market.
- The group has purchased an option to acquire a prominent office development site overlooking the river Thames at Hammersmith. Located close to Hammersmith Bridge, the site has potential to accommodate a new office building of

- 110,000 sq ft with retail units fronting a new riverside walkway. We expect construction to commence in 2008 and the scheme will have a completed value of around £63.7 million.
- → Other notable transactions include the sale of industrial units in Tunbridge Wells, Crawley, Eastbourne, Farnborough and Thanet totalling £20.4 million, obtaining outline planning for 85,500 sq ft of retail at Bishop Auckland, the sale of a mixed-use residential and retail scheme in Hull, the completion of Stockton Riverside College Phase 2 and the sale of an office refurbishment in Watford for £7.0 million.

Since the year end we have:

- → Acquired, in joint venture, House of Fraser's office headquarters in Victoria, London with a view to redeveloping the site for new offices and residential units with a prospective end value of £180 million.
- → Acquired a 16.5 acre mixed-use and retail warehouse site in Middlesbrough with an existing planning consent for 63,000 sq ft which we believe we can expand to over 90,000 sq ft.
- → At our site at George Street, Croydon we have submitted a planning application for a 204,000 sq ft office scheme where we expect to start construction in late 2007.
- We have been appointed preferred developer by Persimmon Homes to develop an 80 acre business park, to be known as Weston Park, on the







City Centre Office Scheme Temple Circus, Bristol

The long leasehold interest of this half acre city centre site, with a vacant four storey 1970's office building, was purchased from Bristol City Council following a competitive tender. The Bristol team went on to masterplan and obtain planning consent for a new seven storey HQ office development. The £13 million building contract was started in 2004, and became the largest office to be speculatively developed in Bristol for over ten years. The building was forward sold 15 months prior to practical completion for £25.8 million to Stonemartin plc.

Stonemartin took possession of the entire 90,000 sq ft building in October 2006.

Main Temple Circus, Bristol; Top left Cyprium, Swansea;

Bottom left Artist impression, office unit at Filton, Phase 1.



Bristol



Time: 14:32

Date: 14/11/06

Name: Adam Pratt

Director, Development

Adam joined Terrace Hill in 1996 and specialises in commercial development and investment projects. He set up the South West office in 1999 and opened our new Bristol office in March 2006. He is director in charge of developments in the South West, North West and Wales. Prior to Terrace Hill, Adam worked at Hunting Gate Developments and Strutt & Parker. His interests include shooting, skiing and fishing. Adam lives with his young family in Wiltshire.

Adam is supported by his Bristol development colleague, Henry Burlingham (L) and office manager, Andrea Huggins.

Review of Operations

old Weston airfield close to Junction 21 of the M5. The development will comprise around one million sq ft of commercial space and associated leisure and hotel facilities.

 Acquired Canningford House a multi-let city centre office building in Victoria Street, Bristol.

We are making good progress in assembling a landbank of sites in various stages of the site assembly, planning and development process which will provide a long term development pipeline and sustain future returns to shareholders. We continue to explore new geographic areas for business growth and are optimistic of securing substantial opportunities in the North West during 2007.

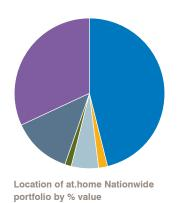
Commercial fund management

In April we closed on our first external fund launch, the Terrace Hill Development Partnership (THDP). The fund was seeded with seven development sites with an aggregate sales value of over £90 million and allows investors access to Terrace Hill's diversified commercial development programme, including offices, retail, industrial and trade counter schemes across the UK. The fund develops schemes with completed development values of between £5 million – £20 million and has a four year investment period.

Terrace Hill has provided 20% of the equity in the fund and expect to receive over 40% of the development profit as well as development management fees in excess of £1 million.

Residential fund management

In July we substantially completed the acquisition of the at.home Nationwide portfolio in a partnership with the group holding a 49% interest. Of the other 51%, 49% is held by the Skye Investments group and 2% by our Chairman, Robert Adair. Skye Investments Limited is a company ultimately owned by family trusts for the benefit of Robert Adair and family. The portfolio consists, in total, of 2,253 units throughout England and Scotland, principally let on assured shorthold tenancies, and the agreed purchase price was £272.6 million. The value of the transferred properties at the year end was £307.0 million and a small number of properties remain to be transferred once specific conveyancing issues are resolved.



London (46.2%)

South West (2.0%)

Midlands (5.8%)
North East (1.4%)

North West (12.9%)

Scotland (31.8%)

The portfolio was historically managed in-house by a subsidiary of Nationwide. The property management business (including staff) was transferred to Allsop Residential Investment Management who continue to carry out the day to day management and letting of the properties under a new subsidiary, trading as UK Home Lets (www.ahn.co.uk). We have identified several areas for improving the performance of the portfolio, including reducing voids and maintenance costs and increasing rental levels.

We are actively managing the portfolio and are currently in the process of disposing of some non-core properties. We are also investigating whether it would be beneficial for THG to transfer the majority of the portfolio into a residential investment fund.

Our remaining core portfolio of 330 units was valued at the year end at £37.2 million and sales of selected stock are ongoing.

The high quality of our residential investments and the low average value (£140,500 per unit) gives us confidence that they are less susceptible to house price volatility than poorer located or higher unit value stock. We foresee reasonable increases in the value of the portfolio over the coming year.









Residential Portfolio Acquisition UK Wide

On 31 July 2006 after considerable negotiation and due diligence, the acquisition was completed of the at.home Nationwide portfolio. This was one of the largest residential portfolios to come to the market in recent years. The team saw considerable opportunities to add value to the portfolio through active asset management.

Since acquisition, a number of properties have been sold at levels well above the purchase price. Targeted disposals will continue in order to streamline the portfolio.

The team has an enviable track record of astute acquisitions and an ability to realise profits through active management and strategic sales.

Top left, right and bottom right Selection of at.home portfolio assets; **Bottom left** Example of Scottish housebuilding product.



Glasgow



Time: 10:42 Date: 15/11/06 Name: Miranda Kelly
Director and Group Company Secretary

Mandy graduated from Strathclyde University before qualifying as a solicitor with Glasgow firm McGrigor Donald LLP.
Mandy joined Terrace Hill in 1996 and heads up the Glasgow registered office where she specialises in residential investment and development.

She is also the Group Company Secretary and oversees the FSA subsidiary. Most of her spare time is spent with her three young children however she does enjoy skiing and socialising with friends.

Mandy works closely with her commercial investment colleague, Philip Littlehales.

Review of Operations

Housebuilding and land development

We have created a wholly-owned housebuilding subsidiary with its own highly experienced management to carry forward our housebuilding and land development business in Scotland.

During the course of the year we have acquired new sites at Patna (Ayrshire) and Ayr town centre and we now have a landbank capable of developing at least 1,200 units (or 200 units per year from 2008 onwards).

The housebuilding strategy is principally to acquire brownfield sites which will show a good uplift in value on planning and create large and sustainable margins. The focus is predominantly in the West of Scotland in areas where there is good potential for growth. The strategy is to exploit opportunities as they arise but generally to avoid high value apartment developments in Glasgow and Edinburgh and to aim at the middle family market. Our aim is to achieve a turnover of 500 units per year within a five to six year period.

Corporate social responsibility

As a leading property investment and development company involved in the acquisition, development and management of commercial and residential properties, the board recognises that our business activities have both a direct and indirect impact on the communities, environment and economies within which we operate.

Our policy is implemented through an internal management system that supports targeting and achieving continuous improvements in our environmental performance.

Environmental policy

The group is committed to maintaining high environmental standards in all its operations and to minimise the impact of its activities on the surrounding environment. The nature of the work that Terrace Hill is involved in, means that the group has an opportunity, not only to minimise the negative impact on the environment, but also to enhance and improve the environment in which we all live and work.

The group's policy is to minimise the risk of any adverse affect on the environment associated with its development activities, through the thoughtful consideration of such key areas of focus as energy use, pollution, transport, land use, ecology, renewable resources, health and wellbeing.

Terrace Hill also aims to ensure that its contractors meet with their legislative and regulatory requirements and that codes of best practice are met and exceeded.

The group's London office has recently had a review of its work practices from an environmental perspective. The action points from this, which are being progressed, include waste and paper recycling, as well as encouraging a green transport policy.

Notable examples of where our practices reflect our environmental aims include: the use of a ground source heat pump system for heating and cooling at our office scheme in Victoria where we are seeking to achieve 10% renewable energy; improving energy saving by increasing rooflight coverage from 10% to 15% at our high bay warehouse at Redditch; and the development of a new M&S Simply Food "green" store at our Galashiels retail warehouse park which will be their first carbon neutral store.

Local community

We actively promote public realm art in the community. We have recently commissioned sculptures at Middlehaven in the North East and at Temple Circus in Bristol.

Philip Leech
Group Managing Director
21 February 2007







Town Centre Retail Warehouse Park

Galashiels, Scotland

This 3.3 acre site in the centre of Galashiels was acquired in mid 2004. Planning was successfully obtained for a 43,500 sq ft retail scheme, anchored by Marks & Spencer. Subsequently tenants including Next, New Look and Au Naturale have committed to take space on the site with the latest rents being achieved at £18 psf, showing significant rental growth since lettings commenced.

The scheme was forward sold to Morley Fund Management in 2006 at a net initial yield of 4.75%.

Main Artist impression, Gala Retail Park, Galashiels; Top left Hudson Quay, Middlehaven; Bottom left Artist impression, Time Central, Newcastle.



Teesside



Time: 11:54 Date: 30/09/06

Name: Duncan McEwan

Director, Retail Development

Duncan joined Terrace Hill's Teesside office in 2003, having worked in the Scottish development market for 15 years.

Duncan is responsible for the company's retail development activity throughout the UK. He also deals with more general commercial development in Scotland and the North East.

Duncan is an energetic and enthusiastic individual who enjoys shooting, skiing and golf, as well as bringing up a young family.

Duncan is part of a close-knit team at the Teesside office, which includes Pam Holland and, pictured (L to R) Richard Hepworth, Martin Vickerman, Kath Rowe and Ed Bell.

Financial Review



Basis of accounting

The key 2006 figures are summarised in the financial highlights on page 1 of this report. These have been prepared under UK financial reporting standards (UK GAAP). This will be the last year that the group's results will be prepared on this basis. All AlM listed companies will be required to adopt International Financial Reporting Standards (IFRS) for periods commencing on or after 1 January 2007. However, we have decided to adopt IFRS a year earlier than required and will present our results for the year ending 31 October 2007 under these regulations.

The Balance Sheet at 31 October 2005 has been restated to reflect the accounting treatment of dividends paid by FRS 21 Events after the Balance Sheet Date. This requires the final dividend to be accounted for in the year in which it is actually declared rather than accrued as a liability at the year end.

International Financial Reporting Standards

The application of IFRS will not affect the economic value of the business but it will lead to differences in the level of profits and net assets reported. A reconciliation of the results

for the year ended 31 October 2006 and the Balance Sheet at that date prepared under UK GAAP and IFRS is presented on pages 48 to 52 of this report.

The principal adjustments to convert UK GAAP to IFRS are:

- → Valuation surpluses or deficits on investment properties during the year will be reported in the Income Statement rather than as a movement in the revaluation reserve.
- → The capital gains tax that would be payable if the investment properties were sold at their current balance sheet valuation will be included in the Balance Sheet as a deferred tax liability. Previously this has been disclosed only as a note to the accounts.
- → Lease incentives granted to tenants will be amortised over the longer period to lease expiry rather than to the next rent review.

Whilst it is believed these figures will be our comparative results in our report for next year, the interpretation of IFRS continues to evolve and this may lead to changes when the 2007 figures are published.

Adjusted diluted net asset value (ADNAV) In line with many publicly quoted property companies we have chosen to highlight ADNAV as the principal measure of the group's performance, publishing this figure for the current and the previous year. The following adjustments are made to the audited net asset value in arriving at our ADNAV:

- (1) Property revaluation: properties and rights to properties held as current assets are revalued from cost (or realisable value if less) to market value. The valuation has been performed by relevant directors qualified as chartered surveyors based on advice from CB Richard Ellis and takes account of development costs to complete and whether or not the property has been let and/or sold.
- (2) Share dilution: the nominal value of shares to be issued under the employee long term incentive plan is added to net assets.

We also include a Triple Net Asset Value (TNAV) figure in our Annual Report. The following adjustments are made to ADNAV in arriving at our TNAV:

- (3) Taxation: the amount of taxation which would be payable were all of the group's properties to be sold at the value used for the ADNAV calculation has been deducted. This includes deferred tax that would be payable on the sale of investment properties (as indicated in Note 8 to the accounts) and additional taxation estimated to be payable on realisation of the uplift of trading properties to market value.
- (4) Goodwill: positive and negative goodwill is excluded.

Profit and Loss Account

Turnover in the period including our share of joint ventures was £80.6 million (2005: £28.1 million) an increase of 186%.

Calculation of ADNAV and TNAV (unaudited)

	Notes	31.10.2006 £'000	Number of shares 000s	31.10.2006 pence per share	31.10.2005 restated £'000	Number of shares 000s	31.10.2005 pence per share
Audited net asset value		106,651	187,219	57.0	77,646	187,219	41.5
Shares to be issued under the LTIP	2	57	2,836		-	-	
Revaluation of property held as current assets	1	62,401	190,055	32.8	24,655	187,219	13.2
Adjusted diluted net asset value		169,109	190,055	89.0	102,301	187,219	54.6
% increase				62.8%			
Estimated taxation on revaluation of current assets, unrealised gains and availability of tax losses	3	(25,993)	190,055	(13.7)	(7,718)	187,219	(4.1)
Goodwill	4	(3,284)	190,055	(1.7)	(3,287)	187,219	(1.7)
Diluted TNAV		139,842	190,055	73.6	91,295	187,219	48.8
% increase				50.9%			

Group operating profit at £7.8 million is up from £3.9 million in 2005, an increase of 100%. The operating profit margins for this year and 2005 were 9.7% and 14.7% respectively.

The profit margin for the year has been reduced by the acquisition of a property in Maidenhead and its simultaneous sale at cost (£9.3 million). Additional consideration of £8.5 million has been earned since the year end following the receipt of planning and will be reflected in next year's profit.

Our investment in associated undertakings produced a loss for the year. This is primarily due to our investment in Terrace Hill Residential PLC the company that acquired the at.home Nationwide residential portfolio. Our share of the company is 49% and that contributed £0.8 million of the £0.9 million loss shown on the Profit and Loss Account. In our Statement of Recognised Gains and Losses we have included our share of the unrealised surplus arising from the revaluation of the portfolio amounting to £21.9 million. The other significant difference between profit in 2006 and 2005 is the profit on sale of investment properties which was £0.2 million in 2006 compared with £3.5 million for 2005. Profit before tax for the period was £4.7 million (2005: £4.2 million) an increase of 12%.

Balance Sheet

Total group assets were £216.7 million (2005: £173.4 million) an increase of 25.0%.

The net assets at the end of the year after deducting minority interests were £107.0 million (2005: £78.0 million) an increase of 37.2%.

Of significance is the move away from 100% ownership of our properties whether trading or investment. Through our investment in the Terrace Hill Development Partnership and other funds, all accounted for as associates, we participate in development schemes with an end value of £256 million while our equity is limited to £9.1 million.

The single most significant transaction affecting the Balance Sheet was our share of the acquisition of the at.home Nationwide residential investment portfolio. Our share of the acquisition was 49% and that contributed to an increase in investment in associates and revaluation reserve at the year end of £21.9 million.

Gearing

Bank debt at the year end was £70.4 million (2005: £66 million) net of cash of £8.6 million (2005: £12 million). This represented 66% of equity (2005: 86.5%). Of this 60.8% (2005: 49.7%) was with limited or no recourse to the parent company.

The bank debt primarily relates to the group's development assets which are generally held for relatively short periods, hence the group is not exposed to medium or longer term movements in interest rates. Interest rate hedging is in place for much of the debt used to finance the acquisition of the at.home Nationwide residential investment portfolio.

The group had £28 million of undrawn bank facilities at the year end.

Dividends

Dividends paid in the year being the final dividend of 0.7p for 2005 and the interim dividend of 0.7p for 2006 amounted to 1.4p per share (2005: 1.2p restated) and in accordance with FRS 21 these have been accounted for through reserve movement rather than in the Profit and Loss Account. The board is recommending to shareholders at the Annual General Meeting on 30 March 2007 a final dividend of 1.1p per share, making a total dividend for the year of 1.8p. The final dividend will be paid on 30 March 2007 to all shareholders on the register of the company as at 16 March 2007.

Earnings per share

Basic earnings per share was 2.15p, up from 1.86p in 2005, an increase of 15.6%. Diluted earnings per share was 2.11p, also up from 1.86p in 2005, an increase of 13.4%.

Total Shareholder Return (TSR)

The table below shows the TSR to the shareholders since 31 October 2002. On an internal rate of return (IRR) basis the TSR since October 2002 was 57.7% per annum while the total TSR since that date is 504%.

Overall our financial results demonstrate an excellent year for the group with significant growth in the key performance measures of ADNAV and TSR.

Tom Walsh Group Finance Director 21 February 2007

Meangustos.

Total Shareholder Return

	2006	2005	2004	2003
Share price at end of the year	80.00p	41.75p	32.50p	25.50p
Share price at start of the year	41.75p	32.50p	25.50p	13.75p
Movement	38.25p	9.25p	7.00p	11.75p
Dividend paid per share	1.40p	1.00p	.45p	.26p
Total return	39.65p	10.25p	7.45p	12.01p
% return	95.0%	31.5%	29.2%	87.4%

Directors and Advisers



Robert F M Adair MA, ACA, CTA, FGS (50) Executive Chairman

Robert founded Terrace Hill in 1986. After graduating in geology from Oxford University he qualified as a chartered accountant with Arthur Andersen & Co and then gained corporate finance experience in the City. He is executive chairman of Melrose Resources plc, a listed oil and gas company and non-executive chairman of Plexus Holdings plc, a company producing innovative wellheads for the oil industry also quoted on AIM. Robert is also a non-executive director of Chameleon Trust Plc, a quoted investment trust.



Philip Leech (43) Group Managing Director

Philip, a chartered surveyor, worked for Strutt & Parker's investment agency team before joining Terrace Hill in 1993. He established and ran the North East office from 1994 before being appointed Group Managing Director in 2005.



Kelvin Hudson (45) Non-executive Director

A chartered accountant and managing director of Saffery Champness Guernsey. Kelvin has worked in the fiduciary sector in Guernsey since 1995 and prior to that spent six years as finance director of Network Security (Holdings) Limited, a London group specialising in the detection and prevention of fraud. He is also a non-executive director of Melrose Resources plc.

Tom Walsh's London finance team (L to R); Dominic Sykes, Janet Li Tienzo, Davinya Principe, Olu Ogunleye, and Frances Chan.

Some of Eric Beaven's London project management team (L to R); James Rosier, Sharon Marchant and Steve Lee-Sang.







Tom Walsh (45)
Group Finance Director
Tom is a qualified chartered accountant
who has worked in the property sector
since 1988. He joined Terrace Hill in 1996
and is Group Finance Director. Previously
Tom worked with Rush & Tomkins and
Vestey Estates.



Will Wyatt (38)
Non-executive Director
A director of Caledonia Investments plc,
Will is also a non-executive director of
Avanti Screenmedia Group, a specialist
media and satellite company, Cobepa,
a Belgian-based investment company,
Melrose Resources plc and Chairman
of the Advisery Board of TGE Holdings
GmbH, a specialist gas engineering
business. Prior to joining Caledonia
Investments, Will was with Close
Brothers Corporate Finance.

Registered office James Sellars House 144 West George Street Glasgow G2 2HG

Registered number SC149799

Company Secretary M A Kelly LLB NP Nominated adviser Noble & Company Limited 76 George Street Edinburgh EH2 3BU

Nominated broker Oriel Securities Ltd 125 Wood Street London EC2V 7AN Registered auditors

BDO Stoy Hayward LLP Ballantine House 168 West George Street Glasgow G2 2PT

Registrars

Park Circus Registrars Limited James Sellars House 144 West George Street Glasgow G2 2HG

Operations Board



Nicky Wilden Corporate Finance Director



Duncan McEwanDirector, Retail Development



Adam Pratt
Director, South West Development



Eric BeavenDirector, Projects



Mandy Kelly
Director, Residential and Group Company Secretary



Philip Littlehales
Director, Investment



Robert Lane
Director, London Development



Martin Vickerman
Director, North East Development

Terrace Hill Portfolio Office development programme

Current schemes

Sites completed, under construction or with detailed planning permission

Development	Region	Size (sq ft)	Description	Timing c	Potential value at ompletion (£ million
Victoria, SW1 129 Wilton Road	London	130,000	Substantial mixed-use scheme of office, retail, private and affordable residential. All residential pre-sold.	On site Completes late 2007	£87.2
Farnborough Phase 1, Aeropark Cirrus	South East	36,300	Development of 15 small office units ranging in size from 1,793–2,975 sq ft. Located adjacent to Farnborough Airfield and Aerospace Business Park. One unit sold.	Completed	£9.2
Guildford Phase 2, Parklands	South East	18,400	Mixed-use scheme. 14 small office units ranging in size from 1,500-1,650 sq ft. Eight sold.	Completed	£2.6
Wokingham Pinewood	South East	200,000	Planning consent received December 2006 for new Johnson & Johnson headquarters building and training centre in parkland setting.	On site Spring 2007	£40.0
Maidenhead Phase 1 & 2 Vanwall Business Park	South East	120,000	Planning received December 2006 for two buildings on prime business park.	On site early 2007	£62.0
Newcastle Time Central, Gallowgate	North East	83,000	Seven-storey office development, fully pre-let and forward sold.	On site Autumn 200	7 £32.5
Teesside Phase 1, Hudson Quay Middlehaven	North East	30,700	First speculative office building on a planned 160,000 sq ft office park adjoining Middlesbrough FC.	Completed	£7.0
Teesside Resolution Teesdale Business Park	North East	60,000	Prime development site on Teesdale Business Park, with detailed planning consent.	Awaiting pre-let	£15.3
Teesside Phase 2 Stockton Riverside College Teesdale Business Park	North East	20,000	Second phase of college development on Teesdale Business Park. Sold.	Completed	£4.0
Teesside 3 Acre Site Teesdale Business Park	North East	55,000	Office scheme of five buildings. Phase 1 comprises three buildings totalling 33,000 sq ft.	On site February 20	07 £14.5
Gateshead Baltic Business Quarter Buildings A, B & C	North East	70,000	Detailed planning for three office buildings.	Anticipated start on site late 2007	£17.3
Gateshead Gateshead College	North East	180,000	College development for owner occupier.	On site Completes late 200	7 £25.0
Filton, Bristol Phase 1 & 2 Brabazon Office Park	South West	42,000	Small-unit office scheme for owner occupation or to let.	Phase 1 completes March 2007	£11.9
Kean House Covent Garden, WC1	London	24,600	Substantial refurbishment of an existing office building arranged over nine floors with two ground floor retail units.	On site Completes June 20	£20.8 07

Baltic Business Quarter, Gateshead



129 Wilton Road, Victoria



Cirrus, Farnborough



Resolution, Teesside



Terrace Hill Portfolio Office development programme

Pending schemes

Medium term developments held prior to detailed planning

Development	Region	Size (sq ft)	Description	Timing	Potential value at completion (£ million)
Croydon George Street	South East	204,000	Office development site in prime location opposite East Croydon railway station. Planning application submitted for an HQ office scheme.	Anticipated start on site late 2007	£75.0
Teesside Phase 2–5, Hudson Quay Middlehaven	North East	130,000	Office park with option to drawdown sites under development agreement with English Partnerships.	Subject to letting of Phase 1	£20.0
Gateshead Balance of site at Baltic Business Quarter	North East	34 acres	Unserviced land with benefit of OPP. Whole 50 acre site has planning consent for 1.5 million sq ft of business use.	Ten year programr	me £127.0
Hammersmith, W6	London	110,000	Option to acquire freehold of existing 30,000 sq ft office building with vacant possession. Currently seeking planning consent.	Anticipated start on site 2008	£63.7
Stevenage Knebworth Innovation Park	South East	40 acres	Ten year option from March 2002 for employment use (such as business or science park). Currently negotiating planning consents.	Anticipated planning consent 2009	ng £30.0
Farnborough HQ/Hotel site Aerospace Park	South East	273,000	Remaining site comprising 11.5 acres with planning consent for mixed-use. Seeking pre-lets.	Anticipated start on site 2008	£70.8
Victoria, SW1 Howick Place	London	200,000	Substantial mixed-use development of House of Fraser HQ.	Anticipated start on site late 2008	£180.0

Retail development programme

Current schemes

Sites completed, under construction or with detailed planning permission

Development	Region	Size (sq ft)	Description		Potential value at npletion (£ million)
Blyth, Northumberland Phase 1, Blyth Retail Park	North East	55,000	A bulky goods retail park. 90% let. Forward sold to a UK institution.	On site Completes May 2007	£13.4
Galashiels, Scotland Gala Retail Park	Scotland	43,500	Retail park with open A1 non-food retail. 90% let. Forward sold to UK institution.	On site Completes August 20	£14.5
King Street W1	London	6,000	Three unit retail scheme. Sold since year end.	Completed	£2.3
Bishop Auckland Phase 1	North East	85,500	Proposed retail warehouse with ancillary garden centre and builder's yard. Outline planning consent obtained.	Anticipated start on site 2008	£13.2

Pending schemes

Medium term developments held prior to detailed planning

Development	Region	Size (sq ft)	Description	Timing	Potential value at completion (£ million)
Blyth, Northumberland Phase 2, Blyth Retail Park	North East	15,000	Adjacent to Phase 1, planning consent being sought for bulky goods retail warehousing.	Anticipated start on site late 2007	£3.4
Galashiels, Scotland Phase 2, Gala Retail Park	Scotland	15,000	Strategic ownership of site which forms access to Phase 2 land. Site assembly and planning consent required.	Anticipated start on site 2008	£4.5
Helston Retail Warehouse Site	South West	55,750	Option to acquire 5.25 acre site adjacent to Flambards tourist attraction. Planning sought for retail warehouse scheme.	Anticipated plannir consent 2008	ng £14.2
Site at Darlington	North East	24 acres	An option to acquire the site which will run until a planning consent is obtained.	Anticipated plannir consent 2009	ng £15.0
Penrith Retail Warehouse Site	North West	40,000	Option on proposed scheme for non-food, bulky goods, retail accommodation and an A3 restaurant. Planning application submitted and determination awaited.	Anticipated start on site 2008	£11.1

Hudson Quay, Middlehaven



Vanwall Business Park, Maidenhead



Kean House, Covent Garden, WC1



Howick Place, Victoria, SW1



Industrial development programme

Current schemes

Sites completed, under construction or with detailed planning permission

Development	Region	Size (sq ft)	Description	Timing cor	Potential value at mpletion (£ million)
Eastbourne Brampton Business Park	South East	103,000	5.1 acres for redevelopment of mixed-use industrial and trade counter scheme. Three units pre-sold/let.	On site Completes March 200	£11.0
Farnborough Phase 1, Aeropark Nimbus	South East	40,000	Small-unit industrial scheme. 50% sold.	Completed	£5.0
Tunbridge Wells Unit F2, Phase 2 Decimus Park	South East	10,800	Completed industrial unit. Last unit available on Decimus Park.	Completed	£1.3
Redditch REDD 42 Ravensbank Business Par	Midlands k	232,680	High bay distribution warehouse.	Completed	£21.4
Edmonton, N18 Bull Lane	London	4.5 acre	Industrial development site.	Considering sale 2007	£7.5

Commercial investment portfolio

Commercial investments with development potential

Development	Sector	Region	Size (sq ft)	Description	Current value (£ million)
Platts Eyot, TW12	Residential	London	12 acres	Listed island on the Thames at Hampton, with residential potential.	£5.0
Sheffield Castle Gate House and 22–22 Haymarket	Mixed-use	North	110,000	Vacant department store let to BHS and an occupied adjacent retail unit. Redevelopment potential for mixed-use scheme.	£10.7
Bristol Canningford House 38 Victoria Street	Offices	South West	20,500	Multi-let office building on long leasehold with potential redevelopment.	£2.5

Residential investment portfolio

Residential investments

Property portfolio	No of units	Description	/acant possession value (£ million)
TH "Portfolio One"	330	Mixed portfolio of residential units, principally in Scotland, with small representation in England.	£37.2
TH Residential PLC	2115	Acquired from at.home Nationwide in July in an associated company in which Terrace Hill Group PLC has a 49% interest. Portfolio of residential properties located one third Scotland, two thirds England Transfer of the remaining units is ongoing.	£307.0

Brampton Trade Park, Eastbourne



Nimbus, Farnborough



REDD 42. Redditch



Decimus Park, Tunbridge Wells



Terrace Hill Portfolio Scottish housebuilding programme

Scottish housebuilding sites

Development	Size (acres)	Description	Timing
Irvine Road, Kilmarnock	18	Former brickwork site. Planning application submitted for 174 units.	Anticipated planning consent 2008
Torbothie Road/ Benhar Road, Shotts	22	Former brickwork site. Planning application submitted for 169 houses.	Anticipated planning consent late 2007
Carnshalloch Avenue Patna	2	Strip of ground which gives access to the caravan park. Planning permission for 16 units. Development well under way.	Currently on site
Patna Caravan Park	30	Former Caravan Park. Potential for 250 units. Draft Local Plan currently allocates 160 units. Existing planning permission for conversion of derelict country house and outbuildings to 15 units on three acres of the site.	Anticipated planning consent (Phase 1) 2008
The County Hotel Wellington Square, Ayr	0.45	Refurbishment of a former hotel into 16 flats and three storey office building.	On site. Completes 2007
"Caponacre" Cairn Road, Cumnock	1.55	Potential for 18 units.	Anticipated planning consent 2007
Lower Bathville, Armadale	62	Industrial brownfield land. Partly owned in JV. Potential for 500 units.	Anticipated planning consent 2009
Carluke Mayfield	10.9	Industrial brownfield land. Currently owned in JV. Potential for 90 units.	Anticipated planning consent 2009
Carluke Boghall Road	10	Currently owned in JV. Potential for 48 units.	Anticipated planning consent 2009









Scottish housebuilding product



Financial Contents

- 24 Directors' Report26 Statement of Directors' Responsibilities
- 27 Auditors' Report
- 28 Group Profit and Loss Account
- 29 Group Statement of Recognised Gains and Losses
 Note of Historical Cost Profits and Losses
- 30 Group Balance Sheet
- 31 Company Balance Sheet
- 32 Group Statement of Cash Flows Reconciliation of Net Cash Flow to Movement in Net Debt
 33 Notes to the Financial Statements
 48 International Financial Reporting Standards

Directors' Report

The directors submit their report and the group financial statements for the year ended 31 October 2006.

Results and dividends

The group profit for the period, after taxation and minority interests amounted to £4,015,650. The directors recommend the payment of a final dividend of 1.1p per share making a total dividend for the year of 1.8p per share.

Principal activity and review of business

The group's principal activities are property investment, development and trading.

The Chairman's Statement, Review of Operations and Financial Review on pages 4 to 15 include a review of the development of the business of the company and its subsidiaries during the period.

Acquisitions and disposals

During the period the group acquired a property investment company and details of the acquisition are included in Note 27.

A number of subsidiaries engaged in property development were sold in the period and details of the disposals are also shown in Note 27.

Directors and their interests

The directors during the period and their interests in the ordinary share capital of the company were as follows:

	1	At 1 November 2005
	At 31 October	(or date of
	2006 Ordinary shares	appointment) Ordinary shares
R F M Adair	129,258,549	129,258,549
D R Macdonald (resigned 6 February 2006)	_	558,552
N J C Turnbull (resigned 6 February 2006)	-	231,355
P A J Leech	1,584,447	1,564,447
T G Walsh	40,000	35,000
K W Grundy (resigned 6 February 2006)	_	15,000
M A Kelly (resigned 6 February 2006)	_	108,302
R E Lane (resigned 6 February 2006)	_	40,000
K M Hudson	-	_
W P Wyatt	-	_
D Blausten (resigned 27 February 2006)	-	_
G T P Brennan (resigned 6 February 2006)	-	148,484

Under a long term incentive scheme the following maximum number of share awards were granted at 46.75p per share on 7 February 2006:

	At 31 October	At 1 November
	2006	2005
R F M Adair	534,759	_
P A J Leech	534,759	_
T G Walsh	320,855	_

No director had any interest in the shares of any of the subsidiary companies.

Details of directors' material interests in contracts are given in Note 28 to the financial statements.

Financial instruments

Details of the use of financial instruments by the company and its subsidiary undertakings are contained in Note 18 to the financial statements.

Creditors' payment policy and practice

It is the group's payment policy to ensure settlement of suppliers' invoices in accordance with the stated terms. In certain circumstances settlement terms are agreed prior to any business taking place. It is our policy to then abide by those terms.

At the period end the company had an average of 19 days' (2005: 33 days') purchases outstanding in trade creditors.

Auditors

The directors have made themselves aware of any information needed by the company's auditors for the purposes of their audit and have established that the auditors are aware of that information. The directors are not aware of any relevant audit information which has not been disclosed to the auditors.

A resolution proposing the reappointment of BDO Stoy Hayward LLP will be submitted at the Annual General Meeting.

On behalf of the board

M A Kelly Company Secretary 21 February 2007

Statement of Directors' Responsibilities

Company law requires the directors to prepare financial statements for each financial period which give a true and fair view of the state of affairs of the company and of the group and of the profit or loss of the group for that period. In preparing those financial statements, the directors are required to:

- → select suitable accounting policies and apply them consistently;
- → make judgements and estimates that are reasonable and prudent;
- → state whether applicable accounting standards have been followed, subject to any material departures disclosed and explained in the financial statements; and
- → prepare the financial statements on the going concern basis unless it is inappropriate to presume that the group will continue in business.

The directors are responsible for keeping proper accounting records which disclose with reasonable accuracy at any time the financial position of the company and of the group and to enable them to ensure that the accounts comply with the Companies Act 1985. They are also responsible for safeguarding the assets of the group and hence for taking reasonable steps for the prevention and detection of fraud and other irregularities.

The maintenance and integrity of the company's website is the responsibility of the directors; the work carried out by the auditors does not involve consideration of these matters and, accordingly, the auditors accept no responsibility for any changes that have occurred to the information contained in the financial statements since they were initially presented on the website.

Auditors' Report

We have audited the group and parent company financial statements (the "financial statements") of Terrace Hill Group PLC for the year ended 31 October 2006 which comprise the Group Profit and Loss Account, the Group and Parent Company Balance Sheets, the Group Statement of Cash Flows, the Group Statement of Total Recognised Gains and Losses and the related notes. The financial statements have been prepared under the accounting policies set out therein.

Respective responsibilities of directors and auditors

The directors' responsibilities for preparing the financial statements in accordance with applicable law and United Kingdom Accounting Standards (United Kingdom Generally Accepted Accounting Practice) are set out in the Statement of Directors' Responsibilities.

Our responsibility is to audit the financial statements in accordance with relevant legal and regulatory requirements and International Standards on Auditing (UK and Ireland).

We report to you our opinion as to whether the financial statements give a true and fair view and have been properly prepared in accordance with the Companies Act 1985 and whether the information given in the Directors' Report is consistent with those financial statements. We also report to you if, in our opinion, the company has not kept proper accounting records, if we have not received all the information and explanations we require for our audit, or if information specified by law regarding directors' remuneration and other transactions is not disclosed.

We read other information contained in the Annual Report, and consider whether it is consistent with the audited financial statements. This other information comprises only the Directors' Report, Chairman's Statement, Review of Operations and Financial Review. We consider the implications for our report if we become aware of any apparent misstatements or material inconsistencies with the financial statements. Our responsibilities do not extend to any other information.

Our report has been prepared pursuant to the requirements of the Companies Act 1985 and for no other purpose. No person is entitled to rely on this report unless such a person is a person entitled to rely upon this report by virtue of and for the purpose of the Companies Act 1985 or has been expressly authorised to do so by our prior written consent. Save as above, we do not accept responsibility for this report to any other person or for any other purpose and we hereby expressly disclaim any and all such liability.

Basis of audit opinion

We conducted our audit in accordance with International Standards on Auditing (UK and Ireland) issued by the Auditing Practices Board. An audit includes examination, on a test basis, of evidence relevant to the amounts and disclosures in the financial statements. It also includes an assessment of the significant estimates and judgements made by the directors in the preparation of the financial statements, and of whether the accounting policies are appropriate to the group's and company's circumstances, consistently applied and adequately disclosed.

We planned and performed our audit so as to obtain all the information and explanations which we considered necessary in order to provide us with sufficient evidence to give reasonable assurance that the financial statements are free from material misstatement, whether caused by fraud or other irregularity or error. In forming our opinion we also evaluated the overall adequacy of the presentation of information in the financial statements.

Opinion

In our opinion:

- → the group financial statements give a true and fair view, in accordance with United Kingdom Generally Accepted Accounting Practice, of the state of the group's affairs as at 31 October 2006 and of its profit for the year then ended;
- → the parent company financial statements give a true and fair view, in accordance with United Kingdom Generally Accepted Accounting Practice, of the state of the parent company's affairs as at 31 October 2006;
- → the financial statements have been properly prepared in accordance with the Companies Act 1985; and
- → the information given in the Directors' Report is consistent with the financial statements.

BDO Stoy Hayward LLP

Chartered Accountants and Registered Auditors Glasgow 27 February 2007

Group Profit and Loss Account for the year ended 31 October 2006

		Year ended 31 October 2006 £'000	Year ended 31 October 2005
	Notes		£'000
Turnover			
Group and share of joint venture		80,562	28,119
Less: share of joint venture		69	1,269
Group turnover	2	80,493	26,850
Group operating profit		7,844	3,966
Share of joint venture operating (loss)/profit		(85)	202
Share of associated undertakings operating (loss)		(902)	_
	3	6,857	4,168
Gain/(loss) on disposal of fixed asset investments		126	(1)
Amounts written off other investments		(2)	(12)
Net gain on disposal of investment properties	5	195	3,495
Gain/(loss) on disposal/liquidation of subsidiaries	27	575	(108)
Income from other fixed asset investments		193	15
Interest receivable		386	637
Interest payable	4	(3,605)	(3,957)
Profit on ordinary activities before taxation	5	4,725	4,237
Taxation (charge)	8	(711)	(763)
Profit on ordinary activities after tax		4,014	3,474
Minority interest		2	4
Profit for the financial year		4,016	3,478
Basic earnings per share	10	2.145p	1.864p
Diluted earning per share	10	2.113p	1.864p

All amounts relate to continuing operations.

Group Statement of Total Recognised Gains and Losses for the year ended 31 October 2006

	Year ended 31 October 2006 £'000	Year ended 31 October 2005 £'000
Profit for the financial year excluding share of profit/(loss) of joint venture and associated undertakings	5,054	3,415
Share of joint venture (loss)/profit for the year	(136)	63
Share of associated undertakings (loss) for the year	(902)	
Profit for the financial year	4,016	3,478
Unrealised surplus on revaluation of investment properties	4,343	3,735
Share of revaluation surplus in associated undertakings	22,645	_
Unrealised surplus on revaluation of unlisted investments	328	6
Total recognised gains and losses for the year	31,332	7,219

Note of Historical Cost Profits and Losses

for the year ended 31 October 2006

	Year ended 31 October 2006 £'000	Year ended 31 October 2005 £'000
Reported profit on ordinary activities before taxation	4,725	4,237
Realised surplus on previously revalued properties	2,169	7,942
Historical cost profit on ordinary activities before taxation	6,894	12,179
Historical cost profit for the period retained after taxation and minority interests	6,185	11,420

Group Balance Sheet at 31 October 2006

Fixed assets Intangible assets Positive goodwill Negative goodwill Tangible assets Investments	11		
Positive goodwill Negative goodwill Tangible assets	11		
Negative goodwill Tangible assets			
Tangible assets		4,149	4,465
		(865)	(1,178)
		3,284	3,287
Investments	12	57,003	52,958
Investments		60,287	56,245
	13		
Joint venture – share of gross assets		5,260	4,958
Joint venture – share of gross liabilities		(5,240)	(4,802)
		20	156
Investment in associated undertakings		23,893	-
Other fixed asset investments		1,409	2,599
		25,322	2,755
		85,609	59,000
Current assets			
Work in progress	14	75,693	89,162
Debtors	15	46,828	13,207
Cash at bank and in hand		8,591	12,052
		131,112	114,421
Creditors: amounts falling due within one year	16	(49,759)	(28,667)
Net current assets		81,353	85,754
Total assets less current liabilities		166,962	144,754
Creditors: amounts falling due after more than one year	16	(59,997)	(66,758)
Net assets		106,965	77,996
Capital and reserves			
Called up share capital	19	3,744	3,744
Share premium account	20	19,369	19,369
Revaluation reserves – investment properties	20	19,442	17,268
Revaluation reserves – other	20	22,996	23
Capital redemption reserve	20	849	849
Merger reserve	20	8,386	8,386
Profit and Loss Account	20	31,865	28,007
Shareholders' funds	21	106,651	77,646
Minority interests		314	350
		106,965	77,996

The financial statements were approved by the board and authorised for issue on 21 February 2007.

P A J Leech T G Walsh Director Director

Company Balance Sheet at 31 October 2006

	Notes	31 October 2006 £'000	31 October 2005 restated £'000
Fixed assets			
Investments	13	32,786	32,674
Current assets			
Debtors due within one year	15	29,120	24,243
Debtors due after more than one year	15	26,176	34,841
Cash at bank and in hand		1,634	1,283
		56,930	60,367
Creditors: amounts falling due within one year	16	(35,754)	(35,134)
Net current assets		21,176	25,233
Net assets		53,962	57,907
Capital and reserves			
Called up share capital	19	3,744	3,744
Share premium account	20	19,369	19,369
Revaluation reserves – other	20	32	23
Capital redemption reserve	20	849	849
Merger reserve	20	15,986	15,986
Profit and Loss Account	20	13,982	17,936
Shareholders' funds		53,962	57,907

The financial statements were approved by the board and authorised for issue on 21 February 2007.

P A J Leech T G Walsh Director Director

Group Statement of Cash Flows for the year ended 31 October 2006

	Notes	Year ended 31 October 2006 £'000	Year ended 31 October 2005 £'000
Cash (outflow) from operating activities	23(a)	(13,033)	(48,931)
Returns on investments and servicing of finance	23(b)	(5,459)	(6,138)
Taxation		(585)	(992)
Capital expenditure and financial investment	23(b)	10,652	54,102
Acquisitions and disposals	23(b)	(4,418)	(4,903)
Equity dividends paid		(2,621)	(1,865)
Cash (outflow) before liquid resources and financing		(15,464)	(8,727)
Financing	23(b)	12,880	2,735
(Decrease) in cash	23(c)	(2,584)	(5,992)

Reconciliation of Net Cash Flow to Movement in Net Debt

	Year ended 31 October 2006 £'000	Year ended 31 October 2005 £'000
(Decrease) in cash	(2,584)	(5,992)
Cash flow from financing	(12,880)	(2,735)
Change in net debt arising from cash flows	(15,464)	(8,727)
Debt on acquisition of subsidiary	(3,110)	-
Debt on disposal of subsidiaries	13,775	-
Debt issue costs	455	495
Movements in net debt during the period	(4,344)	(8,232)
Opening net debt	(66,031)	(57,799)
Closing net debt	(70,375)	(66,031)

The analysis of net debt is included in Note 23(c).

Notes to the Financial Statements

1 Accounting policies

Accounting convention

The financial statements have been prepared under the historical cost convention, as modified by the revaluation of investment properties, listed and unlisted investments, and in accordance with applicable accounting standards. The true and fair override provisions of the Companies Act 1985 have been invoked, see "investment properties" below.

Basis of consolidation

The consolidated financial statements incorporate the results of Terrace Hill Group PLC and all of its subsidiary undertakings as at 31 October 2006 using the acquisition method of accounting. The results of subsidiary undertakings are included from the date of acquisition.

Joint ventures

An entity is treated as a joint venture where the group holds a long term interest and shares control under a contractual agreement.

In the group financial statements, interests in joint ventures are accounted for using the gross equity method of accounting. The Group Profit and Loss Account indicates the group's share of the operating results, interest, pre-tax results and attributable taxation of such undertakings. In the Group Balance Sheet, the group's share of the identifiable gross assets (including any unamortised premium paid on acquisition) and its share of the gross liabilities attributable to its joint ventures are shown separately.

Where there is a joint arrangement that is not an entity (JANE) as defined by FRS 9, the group accounts for its share of assets, liabilities and cash flows according to the underlying joint agreement.

Associates

An entity is treated as an associated undertaking where the group has a participating interest and exercises significant influence over its operating and financial policy decisions.

In the group financial statements interests in associated undertakings are accounted for using the equity method of accounting. The Group Profit and Loss Account includes the group's share of the operating results, interest, pre-tax results and attributable taxation of such undertakings based on audited financial statements. In the Group Balance Sheet, the interests in associated undertakings are shown as the group's share of the identifiable net assets, including any unamortised premium paid on acquisition.

Any premium on acquisition is dealt with under the goodwill policy.

Positive and negative goodwill

Goodwill is the difference between the cost of an acquired entity and the aggregate of the fair value of the entity's identifiable assets and liabilities.

Positive purchased goodwill is capitalised and classified as an asset on the Balance Sheet. Amortisation is calculated to write off the capitalised goodwill in equal instalments over its estimated useful life up to a maximum of 20 years. Goodwill is reviewed for impairment following the first full year following the acquisition and in other periods if events or changes in circumstances indicate that the carrying values may not be recoverable.

Negative goodwill, classified as a negative asset on the Balance Sheet, is recognised in the Profit and Loss Account in the period in which the non-monetary assets are recovered whether through depreciation or sale.

Goodwill purchased prior to the implementation of FRS 10 and not treated as above was and remains eliminated as a matter of accounting policy against the profit and loss reserve and is charged to the Profit and Loss Account on subsequent disposal of the business to which it is related.

Listed and unlisted investments

Listed investments are valued at market value. Unlisted investments are valued in the accounts at a valuation determined by the directors. In determining the valuation of unlisted investments the directors adopt the middle market price where a dealing facility exists and apply a discount if considered appropriate. Where no dealing facility exists the factors to which the directors have regard include, inter alia, the earnings record and growth prospects of the security, the rating of comparable listed companies, the yield of the security, where appropriate, and any recent transactions.

Work in progress

Development work in progress is valued at the lower of cost and net realisable value. Interest and other attributable costs are included in the value of work in progress where appropriate. Provision is made for any foreseeable losses. No element of profit is included in the valuation of work in progress.

Depreciation

Depreciation is provided on all tangible fixed assets, other than freehold investment properties, at rates calculated to write off the cost, less estimated residual value based on prices prevailing at the date of acquisition, of each asset over its expected useful life, as follows:

Office equipment – 20% – 25% straight line

Motor vehicles – 10% – 25% reducing balance

Furniture and fittings – 20% – 25% straight line

Short leasehold property – length of lease

Investment properties

Certain of the group's properties are held for long term investment. Investment properties are accounted for in accordance with SSAP 19, as follows:

- (i) investment properties are revalued annually. The surplus or deficit on revaluation is transferred to the revaluation reserve unless a deficit below original cost on an individual investment property is expected to be permanent, in which case it is recognised in the Profit and Loss Account for the year; and
- (ii) no depreciation is provided in respect of leasehold investment properties where the lease has over 20 years to run.

Notes to the Financial Statements

1 Accounting policies continued

Investment properties continued

Although the Companies Act would normally require systematic annual depreciation of fixed assets, the directors believe that the policy of not providing depreciation is necessary in order for the financial statements to give a true and fair view, since the current value for investment properties, and changes to that current value, are of prime importance rather than a calculation of systematic annual depreciation. Depreciation is only one of the many factors reflected in the annual valuation, and the amount which might otherwise have been included cannot be separately identified or quantified.

Profits and losses on the sale of investment properties are calculated on the difference between proceeds and net carrying amount.

Leasing

Rentals paid under operating leases are charged to income on a straight line basis over the term of the lease.

Turnover and cost of sales

Sales of development properties are reflected in the financial statements if an unconditional contract is exchanged and the property is practically complete by the balance sheet date.

The attributable profit on the sale of development properties is reflected in the financial statements if the development properties are pre-sold and the substantial risks derived from completion of the property are passed over to the purchaser.

Rental income is recognised in the period to which it relates.

Management fees and other income are treated on the accruals basis.

Sales of investment property

Sales of investment properties are reflected in the financial statements if an unconditional contract is exchanged at the balance sheet date. An appropriate proportion of negative goodwill is released to the Profit and Loss Account at the point of sale.

Pension costs

Contributions to defined contribution pension schemes are charged to the Profit and Loss Account in the year in which they become payable.

Financial instruments

In relation to the disclosures made in Note 18:

- → short term debtors and creditors are not treated as financial assets or financial liabilities; and
- → it is, and has been throughout the period under review, the group's policy that no trading in financial instruments shall be undertaken.
- the group makes use of interest rate swaps to manage its exposure to fluctuations in interest rates. Interest rate instruments are treated as hedges and the net interest payable or receivable is included in the Profit and Loss Account.

Deferred taxation

Deferred tax balances are recognised in respect of all timing differences that have originated but not reversed by the balance sheet date except that:

- deferred tax is not recognised on timing differences arising on revalued properties unless the group has entered into a binding sale agreement and is not proposing to take advantage of rollover relief; and
- the recognition of deferred tax assets is limited to the extent that the group anticipates to make sufficient taxable profits in the future to absorb the reversal of the underlying timing differences.

Deferred tax balances are not discounted.

Cost of raising finance

In accordance with FRS 4 Capital Instruments, costs incurred in raising finance are netted off against the loan proceeds and amortised over the life of the loan.

Events after the balance sheet date

The group has adopted FRS 21 Events after the Balance Sheet Date. Previously, equity dividends declared after the balance sheet date were recognised as liabilities at the year end, as required by company law and SSAP 17 Accounting for post Balance Sheet Events. In accordance with FRS 21 and recent changes to the law, if a final equity dividend is declared after the balance sheet date but before the financial statements are authorised for issue, the dividend is not recognised as a liability at the balance sheet date.

The adoption of FRS 21 has resulted in an increase in shareholders funds of £1,311,000 at 31 October 2005 due to the write back of the proposed final dividend at 31 October 2005.

Share-based payments

The group provides share-based payments in the form of performance share plan awards. For the performance share plan, where non-market conditions apply, the fair value of the awards is charged to the Profit and Loss Account over the vesting period on the best available estimate of the number of awards that are expected to vest. Estimates are subsequently revised if there is any evidence that the number of awards expected to vest differs from previous estimates.

Although FRS 20 Share-based Payment only applies to unlisted and AIM listed companies for accounting periods commencing on or after 1 January 2006, the group has decided to adopt FRS 20 in the current period.

2 Turnover

All the group's activities are based in the United Kingdom and all sales are made to United Kingdom customers.

	2006 £'000	2005
Calca of devalorment proportion		£'000
Sales of development properties Rents receivable	73,689 4,422	20,129 5,384
Management fees and other income	2,382	1,337
That agoni on 1000 and only into into	80,493	26,850
Share of joint venture turnover	69	1,269
- Charle of John Voltare tarriever	80,562	28.119
		20,110
3 Operating profit		
o operating profit	2006	2005
	£'000	£'000
Turnover	80,493	26,850
Cost of sales	(65,941)	(18,854)
Gross profit	14,552	7,996
Administrative expenses	(6,708)	(4,030)
Group operating profit	7,844	3,966
Share of joint venture (loss)/profit	(85)	202
Share of associated undertakings (loss)	(902)	-
Total operating profit	6,857	4,168
4 Interest payable		
	2006	2005
	£'000	£'000
On loans and overdrafts	5,072	5,765
Amortisation of issue costs	795	241
Interest capitalised	(2,312)	(2,188)
Total group interest payable	3,555	3,818
Share of joint venture interest payable	50	139
	3,605	3,957
5 Profit on ordinary activities before taxation		
	2006 £'000	2005 £'000
Profit on ordinary activities before taxation is stated after charging/(crediting):	2 000	2.000
Auditors' remuneration – audit fees	128	132
Auditors' remuneration – addit fees Auditors' remuneration – other fees	-	5
Depreciation of owned fixed assets	69	84
Loss on disposal of fixed assets	-	128
Operating lease charges – rent of properties	1,332	1,297
Positive goodwill – amortisation	523	469
Share-based payment	294	_
Loss/(gain) on disposal of investment properties	129	(2,716)
Release of negative goodwill	(324)	(779)
Net gain on disposal of investment property	(195)	(3,495)
Investment property rental income (included in turnover)	(4,422)	(5,384)

6 Directors' emoluments

	Group	Group	Company	Company
	2006	2005	2006	2005
	£'000	£'000	£'000	£'000
Emoluments	674	1,206	-	_
Amounts paid to third parties in respect of directors' services	91	127	12	25
Amounts receivable under long term incentive schemes	70	33	_	_
Compensation for loss of office	60	_	_	_
Pension contributions	78	42	_	_

Pension contributions to defined contribution schemes were made during the year in respect of 4 directors (2005: 6).

The emoluments of the highest paid director for the year including salary, bonuses and benefits were £241,000 (2005: £292,000). Pension contributions in respect of the highest paid director were £NIL (2005: £NIL). Out of the share-based payment charge of £294,000 (see Note 25) £89,000 (2005: £NIL) relates to share-based payments to directors.

7 Staff costs

	2006	2005
	£'000	£,000
Wages and salaries	2,350	1,731
Social security costs	244	210
Other pension costs	99	49
	2,693	1,990

The average monthly number of employees during the year was 23 (2005: 27). No staff costs were incurred by the company in the year.

8 Tax on profit on ordinary activities

(a) Analysis of charge in year

	2006	2005
	£'000	£'000
Current tax		
UK corporation tax on profits for the year	1,376	1,357
Adjustment in respect of prior periods	(537)	(476)
Total current tax	839	881
Deferred tax		
Origination and reversal of timing differences - current year	(128)	(552)
– prior year	_	434
Tax on profit on ordinary activities	711	763

(b) Factors affecting the tax charge for the year

The tax assessed for the year is lower than the standard rate of corporation tax in the UK (30%). The differences are explained below:

	2006 £'000	2005 £'000
Profit on ordinary activities before tax	4,725	4,237
Profit on ordinary activities multiplied by the standard rate of UK corporation tax of 30%	1,417	1,271
Disallowables	165	(22)
Provisions released	45	(94)
Capital gains	_	1,823
Gain on sale of properties	(52)	(803)
Wear and tear allowances and capital allowances in excess of depreciation	16	(505)
Goodwill amortised	46	(93)
Losses brought forward utilised	(34)	(220)
Consortium relief losses utilised	(456)	_
Unutilised losses carried forward	229	_
	1,376	1,357
Adjustments in respect of previous years	(537)	(476)
Current tax charge for the year	839	881

(c) Factors that may affect future tax charges

The group expects to continue to claim capital allowances and wear and tear allowances in excess of depreciation.

No provision has been made for deferred tax on gains recognised on revaluing property to its market value. The total amount unprovided is £1,304,000 (2005: £502,000) net of tax relief in respect of capital losses of £NIL (2005: £5,114,000). The group's share of the unprovided deferred tax in respect of the gains recognised on revaluing property to its market value in associated undertakings is £5,978,000 (2005: £NIL).

(d) Associated undertakings and joint ventures

No tax charge arises on the results of the associated undertakings and joint ventures.

9 Dividends

		2005
	2006	restated
	£,000	£'000
Ordinary shares		
Final paid of 0.70p (2005: final dividend for 2004 of 0.50p) per share for the year ended October 2005	1,311	929
Interim paid of 0.70p per share (2005: 0.50p) per share for the year ended October 2006	1,310	936
	2,621	1,865
Ordinary shares		
Final dividend after the year of 1.1p (2005: 0.7p) per share	2,059	1,311
The prepared finel dividend has not been everying for as the dividend was declared after the belongs shoot date		

The proposed final dividend has not been accrued for as the dividend was declared after the balance sheet date.

10 Earnings per ordinary share

The calculation of basic earnings per ordinary share is based on a profit of £4,015,650 (2005: profit £3,477,834) and on 187,218,824 (2005: 186,576,536) ordinary shares, being the weighted average number of shares in issue during the period.

The calculation of diluted earnings per ordinary share is based on a profit of £4,015,650 (2005: profit £3,477,834) and on 190,055,289 (2005: 186,576,536) ordinary shares, being the weighted average number of shares in issue during the period adjusted to allow for the issue of shares in relation to all performance related share awards.

11 Intangible fixed assets

	Positive	Negative
	goodwill	goodwill
	£'000	£'000
Cost:		
At 1 November 2005	5,898	(7,957)
Acquisitions	207	(11)
At 31 October 2006	6,105	(7,968)
Amortisation:		
At 1 November 2005	(1,433)	6,779
(Charge)/release for the period	(523)	324
At 31 October 2006	(1,956)	7,103
Net book value:		
At 31 October 2006	4,149	(865)
At 31 October 2005	4,465	(1,178)

12 Tangible fixed assets					
Group					
	Motor	Office	Furniture	Investment	
	vehicles	equipment	and fittings	properties	Total
	£,000	£,000	£,000	£,000	£'000
Cost or valuation:					
At 1 November 2005	6	78	65	53,076	53,225
Additions	-	5	_	5,956	5,961
Acquisition of subsidiary undertakings	=	-	_	7,315	7,315
Disposals	-	(1)	(10)	(11,628)	(11,639)
Transfer to development work in progress	-	_	_	(1,869)	(1,869)
Surplus on revaluation	=	-	_	4,343	4,343
At 31 October 2006	6	82	55	57,193	57,336
Whereof:					
Cost	6	82	55	_	143
Valuation	=	-	_	57,193	57,193
	6	82	55	57,193	57,336
Depreciation:					
At 1 November 2005	4	65	21	177	267
Charge for period	-	8	12	49	69
Disposals	=	(1)	(2)	_	(3)
At 31 October 2006	4	72	31	226	333
Net book value:					
At 31 October 2006	2	10	24	56,967	57,003
At 31 October 2005	2	13	44	52,899	52,958

The investment properties situated in Scotland owned by the group have been valued as at 31 October 2006 by CRGP Robertson Chartered Surveyors of Herbert House, 24 Herbert Street, Glasgow G20 6NB on the basis of open market value.

Investment properties situated in England owned by the group have been valued at open market value by directors, who are suitably qualified or experienced, at 31 October 2006 having regard to professional advice and/or sales evidence during the period.

On a historical cost basis the net book value of the group's investment properties is £37,525,000 (2005: £35,631,000).

13 Investments

\sim	r	$\overline{}$		n
a	п	U	ш	μ

Group				
	Associated	Joint	Other	Total
	undertakings £'000	ventures £'000	investments £'000	Total £'000
Cost or valuation:				
At 1 November 2005	_	150	2,792	2,942
Additions	2,150	_	71	2,221
Disposals	_	_	(1,587)	(1,587)
Surplus on revaluation			328	328
At 31 October 2006	2,150	150	1,604	3,904
Whereof:	0.150	150		0.000
Cost Valuation	2,150	150	- 1,604	2,300 1,604
valuation	2,150	150	1,604	3,904
Share of retained profits:	2,100	100	1,004	
At 1 November 2005	_	6	_	6
(Loss) for the year	(902)		_	(1,038)
At 31 October 2006	(902)	(130)	_	(1,032)
Share of revaluation surplus:		, ,		
Surplus for the year	22,645	-	-	22,645
At 31 October 2006	22,645	_	_	22,645
Provision for diminution in value:				
At 1 November 2005	_	-	193	193
Release	-	_	(1)	(1)
Provided during the period	-	_	3	3
At 31 October 2006		_	195	195
Net book value: At 31 October 2006	23,893	20	1,409	25,322
At 31 October 2005	23,093	156	2,599	2,755
		130	2,099	2,733
On a historical cost basis, the net book value of other investments is £1,058,000 (2005: £2,576,000).				
Company				
		Subsidiary undertakings	Other investments	Total
		£'000	£'000	£'000
Cost or valuation:				
At 1 November 2005		33,004	275	33,279
Additions		100	1	101
Surplus on revaluation		-	9	9
At 31 October 2006		33,104	285	33,389
Whereof:				
Cost		33,104	-	33,104
Valuation			285	285
Districts for affects place to the con-		33,104	285	33,389
Provision for diminution in value: At 1 November 2005		401	204	605
Provided during the period		401	(2)	(2)
At 31 October 2006		401	202	603
Net book value:				
At 31 October 2006		32,703	83	32,786
At 31 October 2005		32,603	71	32,674

On a historical cost basis, the net book value of other investments other than loans is £51,000 (2005: £48,000).

13 Investments continued

Details of the investments in which the group or the company, at 31 October 2006, held more than 20% of the nominal value of any class of share capital

Principal companies of the group Subsidiary undertakings

Subsidiary undertakings	Proportion of voting rights	Natura of Invainage
Name of company	and ordinary shares held	Nature of business
PCG Residential PLC	100%	Property investment
Paisley Pattern Homes Limited Park Circus (Management) Limited	100%	Property investment
Park Circus (Management) Limited	100%	Management and administration
Park Circus Registrars Limited	100%	Corporate registrars
Mercantile Securities (Scotland) Limited	100%	Corporate finance services
NC (Res) Limited	100%	Investment holding company/Property investment
South Eastern Recovery II Limited	100%	Property investment
Pacific Shelf 1058 Limited	100%	Property investment
Belgrave Residential Assets Limited	100%	Property investment
Belgrave Residential Investments Limited	100%	Property investment
PCG Residential Lettings (No 3) Limited	100%	Property investment
PCG Residential Lettings Limited	100%	Property investment
Spath Holme Limited	100%	Property development
Terrace Hill (Central Scotland) Limited	100%	Property development
Terrace Hill (Kilmarnock) Limited	100%	Property development
Terrace Hill (Shotts) Limited	100%	Property development
Terrace Hill (Residential Developments) Limited	100%	Property development
Britannic Global Income Trust PLC	100%	Investment holding company
Neill Clerk Energy US Limited	100%	Property investment
Terrace Hill (Armadale No 2) Limited	100%	Property development
Terrace Hill (Patna) Limited	100%	Property development
Terrace Hill Limited	100%	Investment holding company/Property development
Terrace Hill Properties Limited	100%	Property investment
Terrace Hill Developments Limited	100%	Property development
Mount York Estates Limited	100%	Property development
Terrace Hill Projects Limited	100%	Project coordination and management services
Terrace Hill North East Limited	100%	Investment holding company/Property investment
Terrace Hill (Baltic) Limited	100%	Property development
Terrace Hill (Middlehaven) Limited	100%	Property development
Terrace Hill (Guildford No 1) Limited	100%	Property development
Thanet Reach Estates Limited	100%	Property development
PCG Investments Limited	100%	Investment holding company
Port Hampton Limited	100%	Property investment and moorings hire
Platts Eyot Limited	100%	Property investment
Terrace Hill (Swansea) Limited	100%	Property development
Terrace Hill (Tunbridge Wells) Limited	100%	Property development
Middlehaven Properties Limited	100%	Property development
Terrace Hill (Bishop Auckland) Limited	100%	Property development
Terrace Hill (Edmonton) Limited	100%	Property investment
Terrace Hill (Croydon) Limited	100%	Property development
Terrace Hill Castlegate House Limited	100%	Investment holding company
Terrace Hill (Aeropark) Limited	100%	Property development
Terrace Hill (Galashiels) No 1 Limited	100%	Property development
Terrace Hill (Galashiels) No 2 Limited	100%	Property development
Terrace Hill (Awdry) Holdings Limited	100%	Investment holding company
Terrace Hill (Awdry) Limited	100%	Property investment
Terrace Hill (Maidenhead) Limited	100%	Property development
Terrace Hill Pinewood Limited	100%	Property development
Terrace Hill (Resolution) Limited	100%	Property development
Terrace Hill (Wilton Road) Holdings Limited	100%	Investment holding company
Terrace Hill (Wilton Road) No 1 Limited	100%	Property development
Terrace Hill Blyth Limited	100%	Property development
Terrace Hill Blyth No 1 Limited	100%	Property development
Grosvenor Land Holdings Limited	100%	Investment holding company/Property investment
Grosvenor Land South Limited	100%	Property investment
SERAH Properties PLC	89%	Property investment
TH (Development Partnership) General Partner Limited	100%	Investment holding company
TH (Development Partnership) Limited	100%	Investment holding company

13 Investments continued

Principal companies of the group continued

Joint ventures and partnerships

The group's interest in the net assets of the joint ventures and partnerships is:

The group's interest in the net assets of the joint ventures and pa	Proportion of voting rights					
	and ordinary shares held				Natur	re of business
Guildford Partnership	50%				Property deve	
Templar Circus Partnership Achadonn Limited	63%				, ,	evelopment
Wilton Road Partnership	50% 50%					evelopment evelopment
William Hoda Fathership	3070				1 Toporty do	Sveiopinent
Associated undertakings						
Terrace Hill Residential PLC	49%					investment
Castlegate House Partnership	30%				' '	investment
Devcap Partnership Terrace Hill Development Partnership	50% 20%				, ,	evelopment evelopment
Torrace Fill Botolopinon: Farmorchip	2070				1 Toporty de	
		Terrace Hill	D	Castlegate	T	
Name of associate		Development Partnership	Devcap Partnership	House Partnership	Terrace Hill Residential PLC	
Date of acquisition			3 October 2006 2		31 July 2006	Total
		£'000	£'000	£'000	£'000	£'000
Turnover		9,728	_	426	3,759	13,913
Profit/(loss) before taxation		(681)	-	46	(1,592)	(2,227)
Taxation		- (22.1)		_	- (1, 50.0)	
Profit/(loss) after taxation		(681)		46	(1,592)	(2,227)
Fixed assets		-	_	10,720	306,984	317,704
Current assets		41,836	11,624	171	7,394	61,025
Liabilities due within one year		(8,271)	(1,706)	(118)	. , ,	(12,801)
Net current assets		33,565	9,918	53	4,688	48,224
Liabilities due after more than one year		(34,246)	(9,914)	(10,726)		(321,635)
Net assets/(liabilities)		(681)	4	47	44,923	44,293
Terrace Hill Group PLC – shareholding		20%	50%	30%	49%	
Terrace Hill Group PLC – share of post acquisition gains/(losses)		(136)	_	13	21,866	21,743
Cost of investment		2,000	2	1	147	2,150
Share of net assets		1,864	2	14	22,013	23,893
Terrace Hill Residential PLC						
Group share of bank loans secured on investment property						
						£'000
Amounts due after more than one year:						
In more than two years but less than five						126,404
Unamortised issue costs						(1,029)
						125,375
14 Work in progress			Group	Group	Company	Company
			2006	2005	2006	2005
			£'000	£'000	£'000	£'000
Development work in progress			75,693	89,162		
Included in these figures is capitalised interest of			2,876	2,531		_
15 Debtors			0	0	0	0
			Group 2006	Group 2005	Company 2006	Company 2005
			£'000	£'000	£'000	£'000
Trade debtors			3,320	923	17	59
Prepayments and accrued income			5,571	1,301	212	217
Amount due from subsidiaries			40.501	- 0.007	54,773	58,777
Amounts due from associates and joint ventures Other debtors			13,564 24,373	3,907 7,076	- 294	- 31
Cutor dobioto			46,828	13,207	55,296	59,084
			40,020	13,207	35,290	59,004

All amounts fall due for payment within one year except for amounts due from associates and joint ventures (group) of £5,363,000 (2005: £NIL), prepayments (group) of £22,000 (2005: £22,000) and amount due from subsidiaries (company) of £26,176,000 (2005: £34,841,000).

16 Creditors

	Group 2006 £'000	Group 2005 £'000	Company 2006 £'000	Company 2005 £'000
Amounts due within one year:				
Bank overdraft	206	1,083	_	-
Bank loans	25,763	10,242	_	-
Trade creditors	3,599	3,561	3	52
Current corporation tax	875	662	_	-
Other taxation and social security costs	510	75	_	-
Accruals and deferred income	11,420	6,185	176	113
Other creditors	7,386	6,859	576	520
Amounts due to subsidiaries	_	-	34,999	34,449
	49,759	28,667	35,754	35,134
The bank overdraft is secured by way of debenture and cross guarantee from certain subsidiaries.				
	Group	Group	Company	Company
	2006	2005	2006	2005
	£'000	£,000	£'000	£'000
Amounts due after more than one year:				
Bank loans	52,997	66,758	-	_
Amounts due to associates and joint ventures	3,000	_	_	_
Other creditors	4,000	_	_	-
	59,997	66,758	_	_

The bank loans are secured by legal charges over the group's investment and development properties together with guarantees from certain subsidiary undertakings with a limited guarantee from the parent company and in one case a floating charge from the parent company.

	Group	Group	Company	Company
	2006	2005	2006	2005
	£'000	£'000	£'000	£,000
Financial liabilities are due:				
Bank loans and overdrafts:				
In one year or less or on demand	26,272	11,798	_	_
Unamortised issue costs	(303)	(473)	_	-
	25,969	11,325	-	_
Bank loans and overdrafts:				
In more than one year but less than two	21,951	35,283	_	_
In more than two years but less than five	18,324	31,789	_	_
In more than five years	12,929	_	_	_
Unamortised issue costs	(207)	(314)	_	_
	52,997	66,758	-	_

17 Deferred taxation

	Group 2006 £'000	Group 2005 £'000	Company 2006 £'000	Company 2005 £'000
At 1 November 2005	_	122	_	_
(Credited) to Profit and Loss Account	(128)	(118)	(128)	_
Acquisition of subsidiary undertakings	-	(4)	_	-
At 31 October 2006	(128)	-	(128)	_
	Group	Group	Company	Company
	2006	2005	2006	2005
	£,000	£'000	£'000	£'000
Other timing differences	(128)	-	(128)	_
	(128)	_	(128)	_

This balance is included in other debtors, Note 15.

18 Financial instruments

The group's principal financial instruments comprise loans, overdrafts, cash and short term deposits. The main purpose of these financial instruments is to provide finance for the group's operations.

The group has various other financial instruments such as trade debtors and trade creditors that arise directly from its operations, listed and unlisted investments.

An analysis of the maturity of the bank debt of the group and of its associated undertaking, Terrace Hill Residential PLC is included at Note 13 and 16.

The main risks arising from the group's financial instruments are interest rate risk, credit risk and liquidity risk. The board reviews and agrees policies for managing each of these risks and they are summarised below. The magnitude of the risk that has arisen over the period is detailed below.

Interest rate risk

The group holds cash balances on short term deposit. The group's policy is to monitor the level of these balances to ensure that funds are available as required, recognising that interest earnings will be subject to interest rate fluctuations.

The group borrows cash in the form of loans and overdrafts, which are subject to interest at floating rates, recognising that rates will fluctuate according to changes in the bank base rate. The group is cognisant at all time of movements in interest rates and will, as appropriate, enter into interest rate swaps to maintain a balance between borrowings that are subject to floating and fixed rates.

Credit risk

The group's principal financial assets are cash and trade debtors. The credit risk associated with cash is limited as the counterparties have high credit ratings. The principal credit risk therefore arises from its trade debtors. Trade debtors from the sales of properties are secured against those properties until the proceeds are received. Rental debtors are unsecured but the group's exposure to tenant default is limited as no tenant accounts for more than 5% of total rent.

Liquidity risk

The group's objective is to maintain a balance between continuity of funding and flexibility through the use of bank balances and loans. The group has borrowing facilities available as detailed below.

Interest rate risk profile of financial assets and liabilities

The interest rate profile of financial assets and liabilities of the group at 31 October 2006 was as follows:

			Financial
		Floating	assets on
		rate	which no
		financial	interest
	Total	assets	is earned
	£'000	£'000	£,000
Sterling	8,591	8,591	-
		Fixed rate	Floating rate
		financial	financial
	Total	liabilities	liabilities
	£'000	£'000	£,000
Sterling	79,476	-	79,476

Floating rate financial liabilities bear interest at LIBOR or base rate plus margins of between 1.25% and 2.50%.

The interest rate profile of financial assets and liabilities of the group at 31 October 2005 was as follows:

			Financiai
		Floating	assets on
		rate	which no
		financial	interest
	Total	assets	is earned
	£'000	£'000	£'000
Sterling	12,052	12,052	
		Fixed rate	Floating rate
		financial	financial
	Total	liabilities	liabilities
	£'000	£'000	£'000
Sterling	78,870	-	78,870

The floating rate financial assets comprise:

cash on deposit.

The floating rate financial liabilities comprise:

- sterling denominated bank loans that bear interest based on LIBOR and bank base rates.
- → sterling denominated bank overdrafts that bear interest based on bank base rates.

18 Financial instruments continued

At 31 October 2006

Borrowing facilities
The group has the following undrawn committed bank borrowing facilities available to it:

The group has the following undrawn committed bank borrowing facilit	ies available to it:					
At 31 October 2006:						£'000
Expiring in one year or less						2,504
Expiring in more than one year but not more than two						5,072
Expiring in more than two years but not more than five						11,718
Expiring in more than five years						9,071
						28,365
At 31 October 2005:						£'000
Expiring in one year or less						577
Expiring in more than one year but not more than two						9,664
Expiring in more than two years but not more than five						20,957
						31,198
Fair values of financial assets and liabilities The fair values of the group's financial assets and liabilities are not mat	erially different fron	n their carryir	ng amounts.			
19 Called up share capital						
					2006 £'000	2005 £'000
Authorised:					F 000	F 000
250,000,000 ordinary shares of 2p each					5,000	5,000
200,000 cumulative 8% redeemable preference shares of £1 each 3,300,000 convertible shares of 20p each					200 660	200 660
0,000,000 convertible shares of 20p cach					5,860	5,860
Allotted, called up, and fully paid:					,	·
187,218,824 (2005: 187,218,824) ordinary shares of 2p each					3,744	3,744
20 Reserves Group		5				
		Revaluation reserve –	Revaluation	Capital		Profit
	Share	investment	reserve	redemption	Merger	and Loss
	premium	properties	- other	reserve	reserve	Account
	£'000	£,000	£,000	£'000	£'000	£,000
At 1 November 2005 as previously stated	19,369	17,268	23	849	8,386	26,696
Prior year adjustment (see Note 21)						1,311
As restated	_	-	_	_	_	28,007
Profit for the year Interim ordinary dividends – 2006	_	_	_	_	-	4,016
Final ordinary dividends – 2005	_	_	_	_	_	(1,310 (1,311
Revaluation reserve released on disposal of assets in the year	_	(2,169)	_	_	_	2,169
Surplus on revaluation of investment properties	_	4,343	_	_	_	_,
Share of revaluation surplus in associated undertakings	=	, <u> </u>	22,645	_	_	_
Surplus on revaluation of unlisted investments	_	_	328	_	_	_
Share-based payment						294
At 31 October 2006	19,369	19,442	22,996	849	8,386	31,865
Company						
		Chara	Revaluation	Capital	Morgor	Profit
		Share premium	reserve – other	redemption reserve	Merger reserve	and Loss Account
		£'000	£,000	£'000	£'000	£'000
At 1 November 2005 as previously stated Prior year adjustment (see Note 21)		19,369	23	849	15,986	16,625 1,311
As restated		_	_	_	_	17,936
Loss for the year		_	_	_	_	(1,627
Interim ordinary dividends – 2006		_	_	_	_	(1,310
Final ordinary dividend – 2005		-	=	_	-	(1,311
Surplus on revaluation of unlisted investments		-	9	_	-	_
Share-based payment						294
At 21 October 2006		10.000	20	0.40	15.006	10.000

19,369

32

849

15,986

13,982

21 Reconciliation of shareholders' funds

	Group	Group	Company	Company
	2006 £'000	2005 £'000	2006 £'000	2005 £'000
Total recognised gains and losses for the year (see page 29)	31,332	7,219	(1,618)	18,638
Ordinary dividends	(2,621)	(2,247)	(2,621)	(2,247)
New shares issued (net)	-	28	_	28
Merger reserve arising on new shares issued	_	530	_	530
Purchase of own shares by subsidiary	_	(36)	_	-
Share-based payment	294	-	294	-
Total movements during the year	29,005	5,494	(3,945)	16,949
Opening shareholders' funds	77,646	70,841	57,907	39,647
Prior year adjustment	_	1,311	_	1,311
Opening shareholders' funds – as restated	77,646	72,152	57,907	40,958
Closing shareholders' funds	106,651	77,646	53,962	57,907

Comparative figures for prior periods have been restated in line with the requirements of FRS 21. The effect of the restatement on the Balance Sheet is to increase the net assets at 31 October 2005 by £1,311,000 due to the write back of the proposed dividends at 31 October 2005.

22 Profit/(loss) attributable to members of the parent company

The company has taken advantage of the exemption allowed under section 230 of the Companies Act 1985 and has not presented its own Profit and Loss Account in these financial statements. The group profit for the year includes a loss after tax and before dividends paid of (£1,627,000) (2005 profit: £18,632,000) which is dealt with in the financial statements of the parent company.

23 Group Statement of Cash Flows

(a) Reconciliation of group operating profit to net cash inflow/(outflow) from operating activities

(a) The continuation of group operating profit to the cash inflow/(outflow) from operating activities		
	2006 £'000	2005 £'000
Operating profit	7,844	3,966
Depreciation Depreciation	69	84
Loss on sale of other tangible fixed assets	_	128
Positive goodwill amortisation and impairment losses	523	469
(Increase) in stocks	(7,689)	(41,893)
(Increase)/decrease in operating debtors	(23,787)	3,591
Increase/(decrease) in operating creditors	10,007	(15,276)
Net cash (outflow) from operating activities	(13,033)	(48,931)
(b) Analysis of cash flows for headings netted in the Group Statement of Cash Flows		
(-,,	2006	2005
	£'000	£'000
Returns on investment and servicing of finance:		
Interest received	355	631
Interest paid	(5,317)	(5,733)
Dividends received	193	_
Debt issue costs	(690)	(1,036)
	(5,459)	(6,138)
	2006	2005
	£'000	£'000
Capital expenditure and financial investment:		
Purchase of investment property	(2,152)	_
Purchase of other tangible fixed assets	(5)	(451)
Sale of investment property	11,316	54,225
Purchase of investments	(221)	(1)
Sale of investments	1,714	329
	10,652	54,102

23 Group Statement of cash flows continued

(b) Analysis of cash flows for headings netted in the Group Statement of Cash Flows continued

(a) / manyolo of each news to meanings metted in the choup of					2006 £'000	2005 £'000
Acquisitions and disposals:						
Purchase of subsidiaries:						
Acquisitions – consideration					(4,418)	(4,362)
Acquisitions expenses					_	(400)
Disposal – consideration					_	2
Net cash on disposals					_	(143)
					(4,418)	(4,903)
					2006	2005
					£'000	£'000
Financing:						
New long term bank loans					38,807	39,838
Long term bank loans repaid					25,927	(37,103)
					12,880	2,735
(c) Analysis of net debt						
	At				Other	At
	1 November	Cash			non-cash	31 October
	2005	flow	Acquisitions	Disposals	changes	2006
	€,000	£,000	£'000	£,000	£,000	£'000
Cash at bank and in hand	12,052	(3,461)	_	_	_	8,591
Bank overdraft	(1,083)	877	-	-	-	(206)
	10,969	(2,584)	_	_	_	8,385
Debt due within one year	(10,242)	(16,155)	(3,110)	3,750	(6)	(25,763)
Debt due after one year	(66,758)	3,275		10,025	461	(52,997)
	(66,031)	15,464	(3,110)	13,775	455	(70,375)

£455,000 of debt issue costs paid during the year were unamortised at the balance sheet date.

24 Contingent liabilities

Grants received from Scottish Homes are repayable by certain subsidiary companies in the event of:

- (a) disposal of the property/ies prior to an agreed cut-off point; or
- (b) the discontinuation of rental income from the property/ies.

The directors are of the opinion that neither of these contingencies will crystallise, since the principal activity of the company is the letting of the properties for rental income and it is not anticipated that the properties will be disposed of within the timeframe of (a) above. In the event of crystallisation of (a) and/or (b), the company will be obligated to pay an amount calculated with reference to the properties disposed of/not let out. The maximum sum repayable is £503,000.

25 Share-based payments

The group operates an equity settled share-based payment scheme for executive directors and certain senior management.

Under the scheme, ordinary share awards will vest if Triple Net Asset Value per share increases by an average of 25% per annum plus retail price index over a three year period from the date of the Balance Sheet before the date of the grant. Awards will lapse if not vested at the end of the vesting period.

	2006	2006	2005	2005
	Share	Number	Share	Number
	price at	of share	price at	of share
	date of	awards	date of	awards
	grant	granted	grant	granted
Outstanding at the beginning of the year		-		_
Granted during the year	46.75p	4,577,540	_	_
Outstanding at the end of the year		4,577,540		_

None of the total number of share awards granted had vested at the year end. The value of each share award granted during the year was 42.78p and the charge to the Profit and Loss Account for the year was £294,000 (2005: £NIL). The value of the shares awarded was calculated by discounting the share price at the date of the award by the anticipated dividend yield of 3% over the vesting period.

26 Guarantees and financial commitments

The group and company had annual commitments under non-cancellable operating leases as set out below:

	Group 2006 £'000 Land and buildings	Group 2005 £'000 Land and buildings	Company 2006 £'000 Land and buildings	Company 2005 £'000 Land and buildings
Operating leases which expire:				
In less than one year	9	57	_	_
In two to five years	_	-	_	_
After five years	1,327	1,267	1,245	1,267
	1,336	1,324	1,245	1,267
Capital commitments:				
	Group	Group	Company	Company
	2006	2005	2006	2005
	£'000	£'000	£'000	£'000
Contracted but not provided for	38,503	14,643	_	_

The group has given a guarantee of £15.0 million as part of the security arrangements for the bank facilities of Terrace Hill Residential PLC, one of its associated undertakings. The Terrace Hill Residential PLC group had contracted to acquire properties costing £11.2 million subject to the resolution of conveyancing issues.

The group has an obligation to pay additional consideration of £2.2 million in June 2009, or earlier depending on the outcome of a planning application for the acquisition of a site at Patna.

27 Acquisitions and disposals of subsidiaries

/ \							
(a)	А	Ca	ш	S	ıtı	0	ns

	Terrace Hill (Awdry) Limited (formerly UK
	& European Investments (Awdry) Limited)
Date of acquisition	20 April 2006
	€'000
Land and buildings	7,315
Creditors	(18)
Loan	(3,110)
	4,187
Goodwill on acquisition	123
Consideration	4,310

There was no difference between book value and fair value of the assets and liabilities at the date of acquisition.

Represented by:

	€,000
Cash	4,310

Pre-acquisition financial information in respect of the company acquired during the period.

	Terrace Hill (Awdry) Limited
Start of the financial period	1 January 2006
Date of acquisition	20 April 2006
Rental income	33
Property costs	(5)
Interest payable	(108)
(Loss) in the period	(80)

(b) Disposals									
Date of sale	31 January 2006 4 Terrace Hill	February 2006 Terrace Hill	12 April 2006	12 April 2006	12 April 2006	12 April 2006	12 April 2006 Terrace Hill	12 April 2006 Terrace Hill	
	(Clarendon	(Wilton Road)	Terrace Hill	Terrace Hill	Terrace Hill	Terrace Hill	(Eastbourne)	(Eastbourne)	
	Road)	No 2	(Farnborough)	(Ravensbank)	(Filton) No 1	(Filton) No 2	No 1	No 2	
	Limited	Limited	Limited	Limited	Limited	Limited	Limited	Limited	Total
Current assets	4,847	9,840	6,118	5,663	1,167	1,167	2,459	2,459	33,720
Current liabilities	(6,532)	(9,840)	(6,118)	(5,663)	(1,167)	(1,167)	(2,459)	(2,459)	(35,405)
Net assets/(liabilities)	(1,685)	-	-	-	-	_	-	-	(1,685)
Proceeds	123	_	_	_	_	_	_	_	123
Selling costs	(123)	_	-	_	-	_	_	_	(123)
Guarantee and other arrangements on disposal	1,110	_	_	-	-	_	_	_	1,110
Profit on sale	575	-	-	_	_	-	-	=	575

With the exception of the disposals of Terrace Hill (Clarendon Road) Limited and Terrace Hill (Wilton Road) No 2 Limited, the other subsidiary disposals were made as part of the establishment of the Terrace Hill Development Partnership.

28 Related party transactions

- (a) Office facility and staff costs of £3,546,000 (2005: £2,683,000) were billed to the group from Terrace Hill Partnership. Rent charges of £243,000 (2005: £250,000) were billed by the group to Terrace Hill Partnership. R F M Adair, P A J Leech, and T G Walsh are partners in Terrace Hill Partnership.
- (b) Consultancy fees of £79,000 (2005: £107,100) were charged to the group from Fineluck Limited, a company in which N J C Turnbull a director of the company during the year is a director and shareholder.
- (c) Included in management fees for the period are amounts charged to the following partnerships and associates:

	2006	2005
	£'000	£'000
Guildford Partnership	41	23
Templar Circus Partnership	230	106
Wilton Road Partnership	174	_
Terrace Hill Development Partnership	488	-
Castlegate House Partnership	11	-
Terrace Hill Residential PLC	483	

Of the amount of management fees above, £283,000 was due to the group from Terrace Hill Residential PLC at the year end.

The following amounts due from the group's partnerships and associates are included in debtors at the year end.

	2006	2005
	£'000	£,000
Guildford Partnership	841	1,216
Templar Circus Partnership	1,900	1,900
Wilton Road Partnership	4,000	-
Castlegate House Partnership	678	_
Terrace Hill Residential PLC	5,234	

The relationship with the partnerships is disclosed in Note 13.

The following amount due to the group's partnerships and associates is included in creditors at the year end.

	2006	2005
	£'000	£'000
Wilton Road Partnership	3,000	

- (d) Property management fees of £8,000 (2005: £175,000) were charged to the group by Cyril Leonard & Co. D Blausten a director of the company during the year is a partner of Cyril Leonard & Co.
- (e) Joint Venture Company Achadonn Limited

The following transactions took place between the group and its joint venture during the year:

	2006	2005
	£'000	£'000
Net short term loan movements advances/(repayments)	140	-
Purchases of goods and services	_	1,700
Management fees received	70	70
Interest received	51	43

The following receivable balances relating to the joint venture undertakings were included in the Group Balance Sheet:

	2006 £'000	2005 £'000
Short term loans	790	650
Management fees	70	83
Interest	51	58

(f) Terrace Hill Residential PLC

As stated in Note 13 the group has accounted for its 49% share of Terrace Hill Residential PLC as an associate company. Of the other 51% shareholding in that company, 49% is held by the Skye Investments group and 2% by R F M Adair. Skye Investments Limited is a company ultimately owned by family trusts for the benefit of R F M Adair and family. As part of the security arrangements for the financing of the acquisition of the at.home Nationwide portfolio by Terrace Hill Residential PLC, Skye has given a guarantee for £15.0 million. Skye and R F M Adair also advanced £5.6 million by way of shareholder loans to assist in the funding of the acquisition of the portfolio.

29 Controlling party

The company was controlled throughout the period by family trusts in which R F M Adair has an interest.

International Financial Reporting Standards

As we stated earlier in the Financial Review the financial statements for the year ended 31 October 2006 will be the last one that we will prepare under UK GAAP. All AlM listed companies are required to prepare financial statements that comply with IFRS for accounting periods commencing 1 January 2007. The group has chosen to comply with IFRS for its year ending 31 October 2007. In the financial statements for the year ended 31 October 2006 we are taking the opportunity of restating the results for year ended 31 October 2006 and the Balance Sheet at that date in accordance with IFRS.

The first step in this process is to restate the Balance Sheet of the group at 31 October 2005. This is necessary so that when we are reconciling the numbers between the Profit and Loss Account for the year ended 31 October 2006 and the Income Statement for the same period we have an opening Balance Sheet that has been restated in accordance with IFRS.

The main differences between UK GAAP and IFRS as they impact on the group are as follows:

Valuation surpluses or deficits on investment properties will be reported in the Income Statement rather than as a movement in the revaluation reserve.

The capital gains tax that would be payable if the investment properties were sold at their current balance sheet valuation will be included in the Balance Sheet as a deferred tax liability. Previously this was disclosed only as a note to the accounts.

Lease incentives granted to tenants will be amortised over the longer period to lease expiry rather than to the next rent review.

Negative goodwill is written off to reserves.

In the following pages we set out

- → Page 49 a reconciliation of the Group Balance Sheet at 31 October 2005 prepared under UK GAAP and IFRS.
- → Page 50 the reconciliation of the Profit and Loss Account for the year prepared under UK GAAP to the figures as they would appear in the Income Statement prepared under IFRS.
- → Page 51 a reconciliation of the Group Balance Sheet at 31 October 2006 prepared under UK GAAP and IFRS.
- → Page 52 a Group Balance Sheet at 31 October 2006 prepared under IFRS with comparatives for 2005.

The information on pages 49–52 has not been reviewed by the Auditors.

Reconciliation of the Group Balance Sheet as at 31 October 2005 prepared under UK GAAP and IFRS – unaudited

	UK GAAP 31 October 2005 restated £'000	Negative goodwill £'000	Revaluation reserves £'000	Contingent taxation £'000	IFRS 31 October 2005 £'000
Fixed assets					
Intangible assets					
Positive goodwill	4,465				4,465
Negative goodwill	(1,178)	1,178			
	3,287	1,178			4,465
Tangible assets	52,958				52,958
	56,245	1,178			57,423
Investments					
Joint venture – share of gross assets	4,958				4,958
Joint venture – share of gross liabilities	(4,802)				(4,802)
	156				156
Investment in associated undertakings	_				_
Other fixed asset investments	2,599				2,599
	2,755				2,755
	59,000	1,178			60,178
Current assets					
Work in progress	89,162				89,162
Debtors	13,207				13,207
Cash at bank and in hand	12,052				12,052
	114,421				114,421
Creditors: amounts falling due within one year	(28,667)				(28,667)
Net current assets	85,754				85,754
Total assets less current liabilities	144,754	1,178			145,932
Creditors: amounts falling due after more than one year	(66,758)				(66,758)
Provisions for liabilities				(502)	(502)
Net assets	77,996	1,178	-	(502)	78,672
Capital and reserves					
Called up share capital	3.744				3.744
Share premium account	19,369				19,369
Revaluation reserves – investment properties	17,268		(17,268)		
Revaluation reserves – other	23		(23)		_
Capital redemption reserve	849		` ,		849
Merger reserve	8,386				8,386
Profit and Loss Account	28,007	1,178	17,291	(502)	45,974
Equity shareholders' funds	77,646	1,178	_	(502)	78,322
Minority interests	350				350
	77,996	1,178	_	(502)	78,672
	, - 9 9	,		()	-,

International Financial Reporting Standards

Reconciliation of Group Profit and Loss Account for the year ending 31 October 2006 prepared under UK GAAP and Income Statement prepared under IFRS – unaudited

properties arrangement		Adjustments				
	Year ended		Gain on	Gain on		Year ended
	31 October	Negative	revaluation of	revaluation of		31 October
	2006	0	roperty portfolio	investments	Taxation	2006
	£'000	£'000	£'000	£'000	£'000	£'000
Revenue	80,493					80,493
Direct costs	(65,941)					(65,941)
Gross profit	14,552					14,552
Administrative expenses	(6,708)					(6,708)
Profit\(loss) on disposal of investment properties	195	(313)				(118)
Gain on revaluation of investment properties			4,343			4,343
Gain on revaluation of investment properties in associates			22,645			22,645
Gain/(loss) on disposal of subsidiaries	575					575
Operating profit	8,614	(313)	26,988			35,289
Share of associated undertaking operating (loss)	(902)					(902)
Share of joint venture	(135)					(135)
Income/gain from fixed asset and other investments	317					317
Revaluation of investments				328		328
Profit before interest and taxation	7,894	(313)	26,988	328		34,897
Finance income	386					386
Finance expense	(3,555)					(3,555)
Profit on ordinary activities before taxation	4,725	(313)	26,988	328		31,728
Taxation	(711)				(6,818)	(7,529)
Profit on ordinary activities after tax	4,014	(313)	26,988	328	(6,818)	24,199
Minority interest	2					2
Profit attributable to members of parent company	4,016	(313)	26,988	328	(6,818)	24,201

Reconciliation of Group Balance Sheet as at 31 October 2006 prepared under UK GAAP and IFRS – unaudited

	·		Adjustments			
	UK GAAP 31 October 2006 £'000	Negative goodwill £'000	Revaluation reserves £'000	Contingent taxation £'000	IFRS 31 October 2006 £'000	
Fixed assets						
Intangible assets						
Positive goodwill	4,149				4,149	
Negative goodwill	(865)	865				
	3,284	865			4,149	
Tangible assets	57,003				57,003	
	60,287	865			61,152	
Investments						
Joint venture – share of gross assets	5,260				5,260	
Joint venture – share of gross liabilities	(5,240)				(5,240)	
	20				20	
Investment in associated undertakings	23,893				23,893	
Other fixed asset investments	1,409				1,409	
	25,322				25,322	
	85,609	865			86,474	
Current assets						
Work in progress	75,693				75,693	
Debtors	46,828				46,828	
Cash at bank and in hand	8,591				8,591	
	131,112				131,112	
Creditors: amounts falling due within one year	(49,759)				(49,759)	
Net current assets	81,353				81,353	
Total assets less current liabilities	166,962	865			167,827	
Creditors: amounts falling due after more than one year	(59,997)				(59,997)	
Provisions for liabilities				(7,320)	(7,320)	
Net assets	106,965	865		(7,320)	100,510	
Capital and reserves						
Called up share capital	3,744				3,744	
Share premium account	19,369				19,369	
Revaluation reserves – investment properties	19,442		(19,442)			
Revaluation reserves – other	22,996		(22,996)		_	
Capital redemption reserve	849				849	
Merger reserve	8,386				8,386	
Profit and Loss Account	31,865	865	42,438	(7,320)	67,848	
Equity shareholders' funds	106,651	865	-	(7,320)	100,196	
Minority interests	314				314	
	106,965	865	-	(7,320)	100,510	

International Financial Reporting Standards

Group Balance Sheet based on IFRS – unaudited

aroup barance oneet based on it no - unaddited	31 October	31 October
	2006	2005
	£'000	£'000
Non-current assets		
Investments properties	56,967	52,899
Plant and equipment	36	59
Investments	25,322	2,755
Goodwill	4,149	4,465
	86,474	60,178
Current assets		
Land, development and trading properties	75,693	89,162
Trade and other receivables	46,828	13,207
Cash and cash equivalents	8,591	12,052
	131,112	114,421
Total assets	217,586	174,599
Current liabilities		
Trade and other payables	(22,915)	(16,680
Tax liabilities	(875)	(662
Borrowings	(25,969)	(11,325
	(49,759)	(28,667
Non-current liabilities		
Borrowings	(52,997)	(66,758)
Other creditors	(7,000)	-
Deferred tax provisions	(7,320)	(502
	(67,317)	(67,260
Total liabilities	(117,076)	(95,927
Net assets	100,510	78,672
Equity		
Called up share capital	3,744	3,744
Share premium account	19,369	19,369
Capital redemption reserve	849	849
Merger reserve	8,386	8,386
Profit and Loss Account	67,848	45,974
Equity attributable to equity holders of the parent	100,196	78,322
Minority interests	314	350
Total equity	100,510	78,672

Shareholder Information

Financial calendar

Annual General Meeting 30 March 2007 Half year results July 2007 Full year results February 2008

Shareholder analysis (as at 31 October 2006)

Size of holding	No	No of shares	%
1 – 1000	142	73,316	0.039
1,001 – 10,000	800	4,101,453	2.191
10,001 – 100,000	637	17,605,568	9.403
100,001 – 1,000,000	34	8,276,220	4.421
1,000,001 and over	10	157,162,267	83.946
	1,623	187,218,824	100.00%

London Stock Exchange

The ordinary shares of the company are traded on the Alternative Investment Market of the London Stock Exchange with code THG.

2006 Share price (pence per ordinary share)

Start of year 41.75 End of year 80.00

Website

www.terracehill.co.uk









The cover and the review section of this document are printed on Revive Silk which is a true recycled product with an industry beating minimum 75% de-linked post-consumer waste content.

The accounts section of this document is printed on Revive Uncoated which is made from a guaranteed minimum 80% de-linked post-consumer waste and 20% mill broke.



Head office

Terrace Hill Group PLC
1 Portland Place
London W1B 1PN

T: +44 (0)20 7631 1666 F: +44 (0)20 7631 1126 E: info@terracehill.co.uk W: www.terracehill.co.uk

Regional offices

Bristol

Ground Floor 16 Queen Square Bristol BS1 4NT

T: +44 (0)117 9800 300 F: +44 (0)117 9800 309

Glasgow

James Sellars House 144 West George Street Glasgow G2 2HG

T: +44 (0)141 332 2014 F: +44 (0)141 332 2015

Teesside

Nestminster St Mark's Court, Teesdale Stockton on Tees TS17 6QP

T: +44 (0)1642 243 444 F: +44 (0)1642 243 500

